



2020 GARDEN TECHNOLOGY





FOREWORD OUR HISTORY AL-KO AND SMART GARDENING AL-KO AND BATTERY TECHNOLOGY	04 06 08 14	TECHNICAL DATA SPARE PARTS	130 134
LAWNCARE Robolinho® robotic lawnmowers Tractors & Ride on mowers Lawnmowers Mulch mowers Hand lawnmowers Scarifiers	18 30 56 78 82 86		
GARDENING Scythe mowers Trimmers/brushcutters Multi-tool Petrol Combi-Tool Leaf blowers/blower vacuums Hedge trimmers Multi-cutters Battery hand tools Cultivators Lawn roller Chainsaws Wood splitters	90 94 98 102 104 106 112 114 118 120 122		














ENGINEERED IN GERMANY – MADE IN AUSTRIA



QUALITY FOR LIFE AL-KO is proud to champion products carrying the "Made in Austria" label. It's here, in tranquil Obdach in Styria, where we produce most of our garden tools, which are designed in the Swabian region of Bavaria. With the flexibility and security of an owner-managed company, our goal is to meet the requirements of our customers every

THE HIGHEST EXPECTATIONS With typical German efficiency, our research and development engineers create pioneering garden tools from hundreds of individual parts. Materials of the highest quality, ingenious technology, perfect ergonomics and a sure feel for form and detail are the unmistakable hallmarks of our garden tools. The rigorous quality requirement that characterises the AL-KO brand is guaranteed through our comprehensive range of technologies that is consistently designed and implemented by AL-KO development engineers, designers and technicians from the initial design and prototype construction right through to the end product.

AL-KO GARDENTECH MAKE LIGHT WORK OF ENJOYING YOUR GARDEN

Technological progress is unstoppable — new and innovative technologies are appearing each and every day with the intention of making our lives easier and more fulfilling. Which of these new developments are the most interesting to garden lovers? How can I optimise working on my garden while making gardening much easier? These are questions for which AL-KO Gardentech can offer effective and sustainable solutions. Our central focus has always been the needs of users, who want to enjoy their garden to the fullest — meeting their requirements has always been our highest priority.

At AL-KO Gardentech, our goal is to allow the technologies of the future to become a reality today, with smart, digital and battery-powered gardening solutions. Driven by our passion for innovation, alongside our sense of responsibility for people and the natural world, this pursuit has resulted in highly convenient and incredibly efficient gardening

tools. Whether it's manual lawnmowers, robotic lawnmowers, water pumps, soil working equipment or tools for hedgerow care and tree maintenance — our range is extremely versatile and is sure to have the right solution for every gardening task. We are privileged to be able to assist you in your gardening throughout the year, and we hope some of our smart solutions will surprise you!

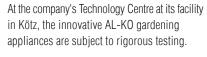
Have fun browsing and discovering – and of course when you are putting smart solutions into practice with your AL-KO garden tools.

Pelo Wallen Au. C

Peter Kaltenstadler CEO of AL-KO KOBER SE

























MEMBER OF PRIMEPULSE

NOW PART OF THE INTERNATIONAL PRIMEPULSE GROUP.

With business areas encompassing gardening equipment, air technology and automotive products, the AL-KO KOBER Group has become a global player amongst medium-sized enterprises in Germany. At the same time, the family-owned business has been operating in over 20 different countries around the world, maintaining its headquarters in Kötz, Bavaria.

The AL-KO KOBER GROUP is also part of the PRIMEPULSE investment group. This highperformance network includes around 60 different associate firms around the world. PRIMEPULSE pursues a long-term, value-based investment approach and acts as a strategic partner for its affiliated companies, giving them the support they need to achieve their growth ambitions.

SMART GARDENING IN 2020 INGENIOUS GARDENING SOLUTIONS

THE AL-KO SMART GARDEN: **OUR MISSION TO KEEP YOUR GARDEN LOOKING FABULOUS**

We offer sophisticated and intelligent solutions that will make tending to your garden a breeze.

Having your own garden is for many people an indicator of quality of life, since it provides a retreat away from the stress of everyday life. Gardening brings a lot of joy to many, especially when it's made more and more effortless through the use of intelligent solutions. This is precisely the vision embodied by our Smart Garden concept to maintain your garden in all of its splendour whilst preserving the joy of gardening itself and eliminating unnecessary effort. Right from the beginning, we have developed our gardening tools with a high degree of care, creativity and technical perfectionism, making sure to anticipate the needs of users ahead of time.

Now, with the AL-KO Smart Garden, we are going a step further, combining our sophisticated gardening tools with intelligent, wide-reaching solutions for keeping your garden looking its best.

With the AL-KO inTOUCH Smart Garden app and our Smart Cloud, for example, you can optimise tasks, automate routines to suit your preferences, manage devices such as the Robolinho® W from anywhere, and get useful information relating to your devices and your garden. This saves not only effort and resources, but also your valuable time. In the following pages we will go through exactly how it works. For keeping your garden at its best, there's no smarter solution.

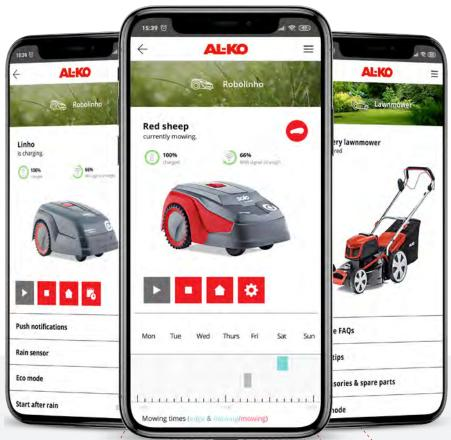


EVEN SMARTER GARDENING THANKS TO THE AL-KO INTOUCH SMART GARDEN APP

IN 2020, THERE WILL BE EVEN MORE FEATURES AND INTELLIGENT OPTIONS INTRODUCED TO MAKE YOUR GARDENING EASIER.

A MUST-HAVE FOR EVERY GARDEN OWNER:











Pair an AL-KO device in the app

To add a device, simply scan the barcode on the box or sales receipt using the inTOUCH app - the smart way of registering your product



Easy access to the AL-KO web shop

Specific care and usage tips

For your appliance

Find the right accessories and spare parts in no time



View appliancespecific FAQs right from the app



Up to 5-Year warranty

SIMPLY SMART GARDENING WITH THE ROBOLINHO® W

ACHIEVE THE PERFECT GARDEN IN 3 STEPS WITH THE ROBOLINHO® W:

Download the AL-KO inTOUCH Smart Garden app and launch the machine connection wizard.

Personalise your Robolinho®

> Enter your WiFi details to establish the connection between your home WiFi system and the AL-KO Smart Cloud

> > AND YOU'RE DONE!

Harness the full digital potential of our sophisticated and powerful system - made easy thanks to the AL-KO inTOUCH Smart Garden app and our Smart Cloud. Here are some of the key features:

Use a nickname

Add your Robolinho® W to your app and define a 'nickname' for it. Some of our favourites for your inspiration:



Voice control*

You will soon be able to integrate your Robolinho® W with your Google Home or Google Assistant or Amazon Alexa, letting you customise, operate and keep track of our robot.



Configure and operate

Operate the Robolinho® W from anywhere with ease using the app, and easily configure lawnmowing times, the rain sensor, eco mode, starting points and more.



Smart servicing

The Robolinho® W's error reports can be sent to the dealer using the app so that remote support can and repairs* be provided (similar to reading the fault memory in a car).



The Robolinho® W also has a 'share' feature, either for when you're going on holiday and want to share it with family or a neighbour or if you need it servicing and want to share it with your dealer, enabling virtual access to the device.



Using the If This Then That (IFTTT) service, you can easily connect your appliance to other devices and services and automate and control them. And this even works for multiple different services:

| Synchronise your Robolinho®'s activities with a range of different IFTTT services, e.g. the weather service (do not mow the lawn during a storm), an irrigation service (only mow when the lawn isn't being watered) or even sensors such as cameras or presence detectors (do not mow if there's someone on the patio).

| Follow what your Robolinho® is doing using your online calendar.



Stay informed at all times

The Robolinho® W reports its status to the AL-KO inTOUCH Smart Garden app and immediately provides guidance when your input is needed – through push notifications if desired.



And much more!

Updates Keeping your appliance fresh

With our software updates, you can keep your Robolinho® W up to date at all times and benefit from new and improved features.

Connection to the AL-KO Smart Cloud required





Security fit for the future

You can rest assured that the transfer of data between the Robolinho® W, the AL-KO inTOUCH Smart Garden app and the AL-KO Smart Cloud is absolutely secure and is compliant with the most stringent statutory data protection standards. All data transfer is in encrypted form, and the cloud data is hosted in Europe. None of the AL-KO gardening tools has a camera or microphone, so your privacy at home is secure and protected.

THE BENEFITS OF BATTERY POWER

BATTERY TECHNOLOGY IN YOUR GARDEN: THE QUIET REVOLUTION



The battery fact sheet

State-of-the-art, high-performance batteries are used throughout our day-to-day lives - whether it's in our smartphones or laptops or in our digital cameras. But batteries are also increasingly used in gardening equipment, bringing many benefits. We have gathered here some of the most exciting facts in this area:



You can trim hedges with area of 720 m² on a single charge. This equates roughly to:

ping-pong tables





For the price of a pretzel, you can get

full battery charges

A single charge of the Energy Flex 5 Ah costs roughly 4 pence.



can hold as much power as: **iPhone batteries**





Duration of halftime in a football



Lithium-ion batteries are used in...

Energy Flex

Duration of a normal football match



Good resistance to high

and low temperatures









Powered

wheelchairs

E-bikes



Cameras

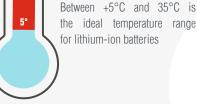


A featherweight champion:

An Energy Flex battery weights just as much as a

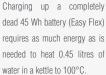
week old golden retriever

An Easy Flex battery weighs just as



Depending on the lawnmower model, with a single charge you can mow an area of:

250 m² to 500 m²





much as:



blocks of chocolate



BATTERY POWER FOR

I EASY **FLEX**

AN EXTREMELY LIGHTWEIGHT BATTERY SUITABLE FOR MORE THAN A DOZEN DIFFERENT APPLIANCES

DISCOVER WIRELESS GARDENING PLEASURE!

The growing Easy Flex range now includes over a dozen appliances, which can be used with the same kind of battery.

Tip: Buy a lawnmower with two batteries and a double battery charger so that you can save money when purchasing the additional Easy Flex appliances without the extra battery.



PERFECTLY EQUIPPED

Products from the Easy Flex range will leave you perfectly equipped for small to medium-sized gardens.



I EASY **FLEX BATTERIES AND CHARGER**

B 50 Li battery

Lithium-ion, 20 V max. (2.5 Ah) Art. 113 559 EAN no. 400 371 805 7591



B 100 Li battery

Lithium-ion, 20 V max. (5.0 Ah) Art. 113 698 EAN no. 400 371 805 9755



C 30 Li charger

Lithium-ion, 20 V max. (3.0 Ah) Art. 113 560 EAN no. 400 371 805 7607



EVERY GARDEN

ENERGY FLEX

A FULL-POWER SOLUTION FOR YOUR WHOLE GARDEN

POWERFUL MACHINES FOR THE PERFECT GARDEN

The diverse selection of products in our Energy Flex range is perfect for ambitious amateur gardeners looking for a broad appliance portfolio that uses a battery power supply.

Tip: The battery is also included with the lawnmower here as well, allowing you to save money since you won't have to buy an extra battery for any additional Energy Flex battery appliances.





READY FOR ANYTHING

The Energy Flex range is perfect for all types of gardeners and is ideal for use on medium-sized to large gardens.

ENERGY FLEX **BATTERIES AND CHARGER**

150 Li battery

Lithium-ion, 40 V max. (4 Ah) Art. 113 280 EAN no. 400 371 805 5283

200 Li battery

Lithium-ion, 40 V max. (5 Ah) Art. 113 524 EAN no. 400 371 805 7096

C 130 Li charger

Lithium-ion, 40 V max. (3.0 Ah) Art. 113 281 EAN no. 400 371 805 5290



20 V & 40 V – THE PERFECT POWER SUPPLY **FOR YOUR GARDEN**

WHY WE SPECIFICALLY OFFER 20 V AND 40 V UNITS

Does high voltage mean high power? It sounds attractive, but unfortunately it's not right. The power of your gardening tool is not defined by the volts or ampere-hours alone. The volt is merely a way of measuring voltage – the tools' watt-hours specifications are much more important. Watt-hours are calculated by multiplying voltage with capacity (volts times ampere-hours) and describe the energy content and thus also the operating time until recharging will be necessary.







VOLTS × AMPERE-HOURS Ah



WATT-HOURS

At AL-KO, we always keep our users' needs in view, so we have specifically decided to offer batteries with up to 40 V and up to 180 Wh, because these offer advantages that are perfectly matched with the requirements of your gardening work.

Optimal performance for professional demands

Long running times

| Perfectly lightweight construction

Easy-to-handle size and dimensions

Higher voltages don't necessarily equate to higher usefulness. On the contrary, this can only be achieved by using more battery cells in the battery and is therefore inevitably associated with disproportionately higher weight, a larger, bulkier housing and significantly higher costs.

Our goal is to make gardening easier and more enjoyable for you, therefore only the best solution will do: smart battery technology offering up to 40 V, easy to use for pure gardening pleasure.

So we always have exactly the right type of drive and the perfect power supply for your needs.

WE HAVE THE RIGHT SOLUTION **FOR EVERY NEED** AL-KO AL-KO 20 V 40 V approx. 90 Wh approx. 180 Wh + Perfectly optimised + Perfectly optimised + Optimised, adequate performance + Unrivalled performance + Use one battery for the entire year of + Highly lightweight and manoeuvrable + Value for money gardening + Full power For small to medium-sized areas For medium-sized to large areas



AL-KO BATTERY BELT WITH THE BBA 40 ADAPTER

NEW IN 2020!

Our hand-held products are now even lighter, since you can now carry the battery in your belt instead of in the appliance itself.

MAKING GARDENING WORK EVEN EASIER

Up to a 30% weight reduction

Reduces strain on your arms

Optimum freedom of movement thanks to one-click disconnection of the belt and tool

Comfortable to carry thanks to the special padding

Stress-free gardening work

The most lightweight tools on the market

Ready to use out-of-the-box

FOR THE FOLLOWING ENERGY FLEX PRODUCTS:



Leaf blower



Leaf blower/vacuum



Trimmer



Hedge trimmer



Chainsaw



Multi-tool

NOW AVAILABLE ONLINE AND FROM YOUR LOCAL AL-KO RETAILER.

For even more efficient gardening work thanks to the new AL-KO battery belt.







ENERGY FLEX BATTERY BELT WITH THE BBA 40 ADAPTER Art. 113 786 / EAN 400 371 806 0706

£59.00







ROBOLINHO®

ROBOTIC LAWNMOWERS



Hard work with guaranteed safety



The perfect barefoot feeling - because life is at its best when you're outside



Super quiet, super safe, super smart - super mower!



A real mover even in the daintiest of gardens





SERVICE AND MAINTENANCE

Our expert service partners are ready to assist you with installation, repair, winter storage and tailored, all-year-round servicing.

SMART LAWNCARE

A regular trim keeps the lawn in perfect condition at all times. Thanks to its compact design and intelligent control of the Robolinho®, it can deal with passages as narrow as 60 cm.

AT FULL CHARGE

When its charge is low, the Robolinho® automatically heads back to its base station. The lithium-ion technology in the batteries ensures rapid charging without any memory effects as well as a long service life of the powerful battery pack.









THE VERY BEST IN SAFETY

Five independent sensors, in conjunction with a sophisticated safety concept, ensure comprehensive operational safety at all times. During day-to-day operation, the Robolinho® identifies obstructions and reliably avoids them.

COMPATIBLE WITH IFTTT AND AL-KO INTOUCH

You can monitor and configure your Robolinho® easily using the AL-KO inTOUCH app and IFTTT. *COMING SOON - You will be able to control your Robolinho using Amazon Alexa

DOUBLE SHARPNESS ON BOTH SIDES

The two hardened blades are rotated alternately in clockwise and anti-clockwise operation, which keeps them sharp for twice as long. And by simply flipping over the blades, you can double their service life a further time. The unique double-bladed system with clearing blades ensures a perfect cutting technique.

WEATHER-INDEPENDENT

The built-in rain sensor gives you the choice: mow the lawn in the rain or take a break.

AUTOMATION AT YOUR FINGERTIPS

The clearly laid-out control panel makes programming of the Robolinho® simple. Simply enter the days and times you want the Robolinho® to be active, and you're done.



AL-KO in TOUCH

Works with







A HIGH-GRIP PROFILE AND OPTIMUM CLIMBING ABILITY

Thanks to the device's powerful drive system and high-grip wheel tread, the Robolinho® can master gradients of up to 45% with ease. The two drives, with the robust wheel tread, ensure small turning radii and excellent traction.





EASY TO INSTALL, YOU'LL BE UP AND RUNNING IN NO TIME

PROTECT

There are less and less

places that are safe for

You can help them by

giving them a separate

bees in the outdoors.

area of their own.

BEES

YOUR PATH TO FULLY AUTOMATIC LAWN CARE

NARROW PASSAGES

Narrow corridors of at least 60 cm can be managed by the Robolinho® without any issues.

UNDISTURBED NIGHTS

Our prickly friend the hedgehog only comes out when it's dark, so it's better to leave your Robolinho® in its base station during the night.

MOVE AROUND OBSTACLES

Exclude obstacles such as beds and pools using the boundary cable.

SPECIALIST SET-UP

The installation is even easier when you leave on-site installation to an AL-KO Robolinho® service provider.

They would be happy to provide you with any help you need.

SMART GARDENING

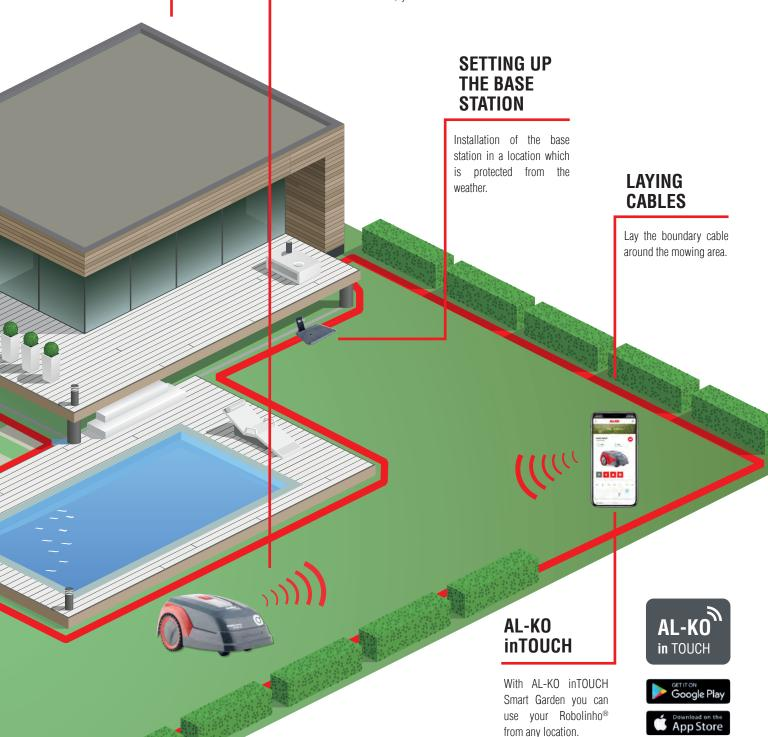




Robolinho® connects to the AL-KO Smart Cloud over WiFi either directly with the inTOUCH app on your smartphone or through your WiFi home network over the internet. This allows you to monitor, configure and operate the Robolinho® from anywhere in the world, whether by using the AL-KO inTOUCH app, using Amazon Alexa, or using the Smart Cloud service. In addition, you can

benefit from regular software updates for your Robolinho® and the ability to share your Robolinho® with family, neighbours and your preferred solo by AL-KO dealer, so that they can monitor or provide support to your Robolinho® when you're not around.

YOU CAN LEARN MORE ABOUT **SMART GARDENING ON PAGE 8** ONWARDS.



ROBOLINHO® ROBOTIC LAWNMOWER

ROBOLINHO® 500 E

- | Small, compact and agile
- Gradients up to 45%
- High ground clearance for effortless mowing in high, thick grass



For areas of up to 500 m²



ROBOLINHO® 1200 W

- | Narrow passages from 60 cm wide
- | Six individual starting points can be configured.
- Easy to reach far-away areas in complex gardens.
- Smart rain sensor
- Reliable and convenient



For areas of up to 1200 m²



ROBOLINHO® 700 W

- | Small, compact and agile
 - Gradients up to 45%
- Can be controlled via inTOUCH app
- Double-bladed mower deck with reversible blades
- Longer service life thanks to right-hand/left-hand rotation



For areas of up to 700 m²



ROBOLINHO® 2000 W

- | Efficient operation with a large area coverage
- Fully automatic operation
- Powerful and surprisingly quiet drive system in conjunction with high ground clearance and the tried-andtested mulching blade system
- Controlling the device from the simple display or your smartphone via inTOUCH couldn't be easier.



For areas of up to 2000 m²





ROBOTIC Lawnmowers	Robolinho® 500 E	Robolinho® 700 W	Robolinho® 1200 W	Robolinho® 2000 W
Working area*	Max. 500 m ²	Max. 700 m ²	Max. 1200 m ²	Max. 2000 m ²
Climbing ability	45%	45%	45%	45%
Cutting width	20 cm	22 cm	23 cm	23 cm
Mowing time/charging time (max.)	50/50 min	60/50 min	140/90 min	240/170 min
Dimensions (L x W x H)	600 / 400 / 290 mm	600 x 400 x 290 mm	625 x 440 x 290 mm	625 x 440 x 290 mm
Cutting height adjustment	22-55 mm, manual	22-55 mm, manual	22-55 mm, manual	22–55 mm, manual
Volume in mowing mode	Max. 60 dB (A)			
Dual-bladed technology	✓	✓	✓	✓
Rain sensor	-	✓	✓	✓
Freely selectable starting points	1	3	6	9
Option to install 2nd base station	-	✓	✓	✓
WiFi + Smart Cloud Connect**	-	✓	✓	✓
Art. no. / EAN no.	119 950 / 400 371 835 6007	127 569 / 400 371 806 0515	127 570 / 400 371 806 0522	127 571 / 400 371 806 0539




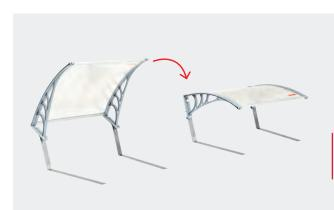
YOUR BENEFITS AT A GLANCE

- The Robolinho® devices are very quiet when in operation.
- The Robolinho® devices are incredibly eco-friendly thanks to their low energy consumption.
- The grass clipping don't have to be disposed of, and thus can be used as natural fertiliser (mulch).
- It makes the grass thicker, stronger and more attractive.
- Easy installation and reliability provided by easy-to-use user interface offers greater freedom.
- A comprehensive safety system with several sensors ensures protection in all scenarios.

^{*}The maximum area may be reduced by the layout of the garden as well as the number and size of the obstacles.

^{**} incl. integration with the AL-KO inTOUCH app (available for iOS and Android),IFTTT





ROBOTIC LAWNMOWER GARAGE

The transparent canopy gives all Robolinho® robotic lawnmowers the very best protection against the elements during charging and downtimes without hindering the robot's functionality. What's more, the practical folding mechanism ensures easy access to the operating panel at all times.

Folding, suitable for all Robolinho® robotic lawnmowers. Art. no. 113 350 / EAN no. 400 371 805 5672





BASE STATION INCL. BASE PLATE

Robolinho® 500 E/700 W/1200 W/2000 W

Art. no. 127 516 EAN no. 400 371 835 1897



CABLE REPAIR KIT

Robolinho® 500 E/700 W/1200 W/2000 W

Art. no. 127 327

EAN no. 400 371 805 5139



REINFORCED LOOP WIRE

Roll (300 m)

Art. no. 127 335 / EAN no. 400 371 805 5924



LOOP WIRE

(150 m)


Art. no. 119 462 EAN no. 400 371 835 1484



PEGS

(90-piece)

Art. no. 119 461 EAN no. 400 371 805 9571



REPLACEMENT BLADES (3x2-piece)

Robolinho® 500 E/700 W/1200 W/2000 W

Art. no. 127 465

EAN no. 400 371 805 8574



CUTTER DISC INCL. BLADE Robolinho® 500 E Ø 200

Art. no. 127 466 / EAN no. 400 371 805 8581 Robolinho® 700 W Ø 220

Art. no. 127 467 / EAN no. 400 371 805 8598

Robolinho® 1200 W/2000 W, Ø 230

Art. no. 127 544 / EAN no. 400 371 806 0287



CABLE LAYING KIT

1 x 150 m loop cable 1 x 90-peg set 5 x cable connectors Art. no. 127 513 / EAN no. 400 371 805 9540

CABLE LAYING KIT

2 x 150 m loop cable 3 x 90-peg set 10 x cable connectors Art. no. 127 514 / EAN no. 400 371 805 9557







YOUR **ADVANTAGES**

- LARGE GRASS CATCHER BOX WITH TELESCOPIC LEVER/GAS STRUT **ASSIST* AND ACOUSTIC FILL LEVEL INDICATOR**
- **OPTIONALLY CONVERTIBLE** TO MULCHING FUNCTION

REAR DISCHARGE

TRACTOR



SIDE DISCHARGE TRACTOR

- SIDE DISCHARGE WITH OPTIMAL **DEPOSIT OF CUTTINGS**
- **CONVERT TO MULCHING FUNCTION WITHOUT NEEDING ANY TOOLS**
 - * not available for all models

- PATENTED FRAME, **ENSURING DURABILITY**
- **ERGONOMIC WORKING** POSITION, WITH BARRIER-**FREE ACCESS**
- **MOWING RIGHT UP** TO THE EDGES
- **POWERFUL BRIGGS &** STRATTON/AL-KO PRO ENGINES
- ANTI-SLIP STEERING WHEEL



- **BROAD WHEELS FOR OPTIMAL** TRACTION
- **MOWER DECK CAN BE REMOVED IN JUST A FEW MINUTES**
- PATENTED FREEWHEEL **MECHANISM FOR PROTECTING** THE TRANSMISSION UNIT
- HYDROSTATIC DRIVE WITH **FOOT PEDAL**

T 15-93.9 HDS-A

Powerful and versatile

- 95 cm working width
- Powerful AL-KO Pro engine (8.5 kW)
- Hydrostatic drive
- Outstanding ergonomics
- Ideal for medium-sized lawns
- Mulching insert and numerous optional attachments
- An all-rounder during the summer and winter



YOUR ADVANTAGES

- | Convert to mulching function without needing any tools
- | Mower deck can be removed in a few minutes
- | Side discharge with optimal deposit of cuttings

SIDE **DISCHARGE** TRACTOR

DISCOVER INCREDIBLE MOWING PLEASURE

T 22-111.7 HDS-A V2

| Compact and powerful

- Powerful 2-cylinder AL-KO Pro engine
- 110 cm wide mowing deck
- With mulching function
- Effective and fast results on large
- Large, wide tyres for excellent traction without leaving wheel ruts
- | Easy switching of the mower deck on and off thanks to the electromagnetic blade brake clutch
- Rapid conversion to winter usage with the mowing deck's quick-change system





COMFORT

TRACTORS	T 15-93.9 HDS-A	T 22-111.7 HDS-A V2
Engine	AL-KO Pro 450	AL-KO Pro 700 V2
ccm / kW / rpm	452 / 8.5 / 2900	708 / 13 / 2700
Cutting width	95 cm	110 cm
Area coverage	7000 m²	10,000 m ²
Cutting height/ height adjustment	3–8 cm/central, 6-stage	3–8 cm/central, 6-stage
Blade brake clutch	Electromagnetic	Electromagnetic
Number of cylinders	1 cylinder	2 cylinders
Transmission	Foot hydrostatic (T2)	Foot hydrostatic (T3)
Wheels F/R (inches)	15×6.0–6 / 18×8.5–8	15×6.0–6 / 18×8.5–8
Grass catcher box	-	-
Grass catcher box emptying	-	-
Mulching	✓	✓
Bumper	Optional	Optional
Headlights	Optional	Optional
Length/width/ height	190 / 102 / 114 cm	190 / 117 / 114 cm
Art. no. / EAN no.	127 574 / 400 371 806 0737	127 445 / 400 371 805 7751



PATENTED FREE-WHEEL MECHANISM FOR PROTECTING THE **TRANSMISSION UNIT**

- With this special mechanism, the forwards / backwards accelerator pedal is switched off while braking.
- This protects the transmission and increases the machine's service life when the accelerator pedal is operated at the same time as the brakes.

T 13-93.7 HD

- Ideal for level lawns
- 93 cm mowing width
- Foot hydrostatic with ergonomically placed pedals
- Powerful 6.3 kW Briggs & Stratton engine
- I Effortless care for medium-sized to large lawns
- The optimal pivot point in combination with the ergonomic telescopic lever ensure easy mechanical box emptying
- Optional mulching kit



T 15-93.7 HD-A

- | Extra power when mowing
- | Great performance and value for money
- Compact, entry-level tractor
- 93 cm mowing width
- Comfortable foot hydrostatic
- Large fabric grass catcher with 220 I volume
- | Powerful AL-KO Pro engine with 7.7 kW power rating and OHV technology



REAR **DISCHARGE** TRACTOR

THE PERFECT COLLECTOR FOR YOUR MOWN GRASS

T 15-103.7 HD-A

For large areas

- 103 cm cutting width
- Powerful 7.5 kW AL-KO Pro engine
- Ergonomic controls
- Comfortable mounting and dismounting thanks to the low and accessible access point



T 16-93.7 HD V2

| A powerhouse for every kind of terrain

- 93 cm cutting width
- Powerful, 2-cylinder, 9.6 kW Briggs & Stratton engine
- Extensive range of accessories
- Easy-to-dismantle mowing deck
- An all-rounder in the summer when mowing the lawn and in winter when shovelling snow
- | Bright LED headlights





300-LITRE GRASS CATCHER BOX WITH GAS STRUT ASSIST

T 16-103.7 HD V2

Workhorse with 2 cylinders

- 103 cm wide mowing deck
- Low-vibration, powerful, 9.1 kW, 2-cylinder engine from Briggs & Stratton
- Suitable for all terrains
- New, torsion-resistant frame
- Easy to manoeuvre
- Easy-to-access controls
- Bright LED headlights





COMFORT

TRACTORS	T 13-93.7 HD	T 15-93.7 HD-A	T 15-103.7 HD-A	T 16-93.7 HD V2	T 16-103.7 HD V2
Engine	Briggs & Stratton 3130 Powerbuilt	AL-KO Pro 450	AL-KO Pro 450	Briggs & Stratton Intek 7160 V2	Briggs & Stratton Intek 7160 V2
ccm / kW / rpm	344 / 6.3 / 2600	452 / 7.7 / 2600	452 / 7.5 / 2450	656 / 9.6 / 2600	656 / 9.1 / 2450
Cutting width	93 cm (2 blades)	93 cm (2 blades)	103 cm (2 blades)	93 cm (2 blades)	103 cm (2 blades)
Area coverage	up to 6000 m ²	up to 6000 m²	up to 7000 m ²	up to 6000 m ²	up to 7000 m ²
Cutting height/height adjustment	3–8 cm/central, 6-stage	3–8 cm/central, 6-stage	3–8 cm/central, 6-stage	3–8 cm/central, 6-stage	3–8 cm/central, 6-stage
Blade brake clutch	Electromagnetic	Electromagnetic	Electromagnetic	Electromagnetic	Electromagnetic
Number of cylinders	1 cylinder	1 cylinder	1 cylinder	2 cylinders	2 cylinders
Transmission	Foot hydrostatic (T3)	Foot hydrostatic (T3)	Foot hydrostatic (T3)	Foot hydrostatic (T3)	Foot hydrostatic (T3)
Wheels F/R (inches)	15×6.0–6 / 18×8.5-8	15×6.0–6 / 18×8.5-8	15×6.0–6 / 18×8.5-8	15×6.0–6 / 18×8.5-8	15×6.0–6 / 18×8.5-8
Grass catcher box	220 L	220 L	220 L	220 L	300 LT
Grass catcher box emptying	Telescopic lever	Telescopic lever	Telescopic lever	Telescopic lever	Telescopic lever / gas pressure
Mulching	Optional	Optional	Optional	Optional	Optional
Bumper	Optional	Optional	Optional	Optional	Optional
Headlights	Optional	Optional	Optional	LED	LED
Length/width/height	239 / 102 / 114 cm	239 / 102 / 114 cm	239 / 110 / 114 cm	239 / 102 / 114 cm	239 / 110 / 114 cm
Art. no. / EAN no.	127 416 / 400 371 805 7287	127 417 / 400 371 805 7294	127 418 / 400 371 805 7300	127 443 / 400 371 805 7737	127 444 / 400 371 805 7744



THE INTEK MOTORS

Many lawn tractors are fitted with highquality, air-cooled Intek engines from the US manufacturer Briggs & Stratton. That's because it's one of the best power units available on the market in terms of lawn tractors.

Thanks to cast-iron cylinder liners, pressure lubrication with oil filter, anti-vibration system, and state-of-the-art OHV technology with overhead valves, the series is extremely durable and reliable.

It also ensures excellent results in day-to-day demanding tasks.



BRIGGS&STRATTON






YOUR **ADVANTAGES**

- PATENTED FRAME, ENSURING DURABILITY
- POWERFUL 4-STROKE ENGINE
- **VERGONOMIC, ADJUSTABLE**SEATING POSITION
- MOWING RIGHT UP TO THE VERGES
- MOWER DECK CAN BE REMOVED IN JUST A FEW MINUTES
- EASY TO CONVERT FROM SUMMER TO WINTER USAGE
- LARGE GRASS CATCHER BOX WITH ACOUSTIC FILL LEVEL SIGNAL

- BROAD WHEELS FOR OPTIMAL TRACTION
- BALL-BEARING-MOUNTED DRIVE FOR VIBRATION DAMPING
- **✓ WIDE RANGE OF ACCESSORIES**
- FORWARDS AND BACKWARDS
 PEDALS ARRANGED NEXT
 TO ONE ANOTHER
- **EXTERNAL TANK NOZZLE**
- LOW STEP AND PLENTY OF LEGROOM
- **EASY-TO-USE CONTROLS**
- GRASS CATCHER BOX EMPTYING WITH A TELESCOPIC LEVER OR AT THE PUSH OF A BUTTON*

* Electric catcher emptying optionally available







PREMIUM

HIGH GRASS MOWER

CUT YOUR WAY THROUGH THICK AND THIN

T 22-110.0 HDH-A V2

- The tractor for demanding work
- Robust, asynchronous blade system
- 5 mm thick blades guarantee long service life, even on difficult terrain
- 4 contact rollers on the mowing deck ensure the right balance on uneven terrain
- Easy-to-dismantle mowing deck for maintenance and cleaning thanks to the AL-KO quick-change system
- Chevron tyres as standard for optimum traction








CHEVRON TYRES

The two rear wheels feature chevron tyres for improved traction on difficult terrain





T 16-95.6 HD V2

- 2 cylinders under the bonnet
- 9.6 kW Briggs & Stratton engine
- Perfect for terrain with gradients and holes in the turf
- Pedals arranged next to each other
- With mulching insert as standard



T 16-105.6 HD V2

- Suitable even for hilly terrain
- 105 cm wide mowing deck
- Powerful, 2-cylinder, 9.1 kW engine from Briggs & Stratton
- For large and uneven lawns
- 8-litre fuel tank
- Fast and convenient tank refilling thanks to the external tank flap



T 20-105.6 HD V2

With cast axle and G700 transmission

- | 23" tyres for optimum traction
- Low centre of gravity
- | 11.3 kW engine in the lawn tractor with bumper and cast axle
- Perfect for uneven terrain
- Cruise control
- | Semi-professional drive components

Electric grass box emptying

T 20-105.6 HDE V2

- 23" tyres for optimum traction
- Low centre of gravity
- | 11.3 kW engine in the lawn tractor with bumper and cast axle
- Perfect for uneven terrain
- Cruise control
- Semi-professional drive component
- Cast axle and G700 transmissions





T 23-125.6 HD V2

G700 transmission

- Extra-wide, with a synchronised 125 cm mowing deck
- Extra-powerful, 14.4 kW 2-cylinder engine
- I Ideal for quickly mowing large lawn areas
- Suitable for lawns up to 10,000 m²
- Robust, torsion-resistant C-profile frame
- Sturdy die-cast front axle
- Semi-professional drive components
- Bumper
- Cruise control







EVERYTHING AT A GLANCE HIGH GRASS PREMIUM **MOWER** T 22-110.0 HDH-A V2 T 23-125.6 HD V2 **TRACTORS** T 16-95.6 HD V2 T 16-105.6 HD V2 T 20-105.6 HD V2 T 20-105.6 HDE V2 **Briggs & Stratton Briggs & Stratton Briggs & Stratton Briggs & Stratton** AL-KO **Briggs & Stratton** Engine Intek 7160 V2 Intek 7160 V2 Intek 7200 V2 Intek 7200 V2 Intek 8240 V2 Pro 700 V2 724 / 14.4 / 2900 ccm / kW / rpm 656 / 9.6 / 2600 656 / 9.1 / 2450 656 / 11.3 / 2450 656 / 11.3 / 2450 708 / 13 / 2700 125 cm (2 blades, **Cutting width** 95 cm (2 blades) 105 cm (2 blades) 105 cm (2 blades) 105 cm (2 blades) 110 cm (3 blades) synchronous) Area coverage up to 7000 m² up to 8000 m² up to 8000 m² up to 8000 m² up to 9000 m² up to 10,000 m² Cutting height/ 3-9 cm / 3-9 cm / 2-8 cm / 2-8 cm / 3-9 cm / 3-9 cm / height adjustment central, 7-stage central, 7-stage central, 7-stage central, 7-stage central, 7-stage central, 7-stage Blade brake Electromagnetic Electromagnetic Electromagnetic Electromagnetic Electromagnetic Electromagnetic clutch Number of 2 cylinders 2 cylinders 2 cylinders 2 cylinders 2 cylinders 2 cylinders cylinders Foot hydrostatic Foot hydrostatic Foot hydrostatic Foot hydrostatic Foot hydrostatic Transmission Foot hydrostatic (T3) (G700)(G700)(G700)Wheels F/R 15 x 6.0-6 / 16x6.5-8/ 16 x 6.5-8 / 16 x 6.5-8 / 16 x 6.5-8 / 16 x 6.5-8 / 20 x 10.0-8 20 x 10.0-8 23 x 10.5-12 23 x 10.5-12 20 x 10.0-8 23 x 10.5-12 (inches)

310 L

available

Telescopic lever,

electric emptying

256 / 110 / 120 cm

400 371 805 5818

127 371 /

310 L

Electric

256 / 110 / 120 cm

400 371 805 5818

127 376 /

200 / 114 / 117 cm

400 371 806 0935

127 575 /

310 L

available

Telescopic lever,

electric emptying

256 / 130 / 120 cm

400 371 805 5719

127 384 /

Grass catcher box

Grass catcher box

emptying

Mulching

Bumper Headlights

Cast axle

height Art. no. /

EAN no.

Cruise control Length/width/ 310 L

available

Telescopic lever,

electric emptying

251 / 100 / 117 cm

400 371 805 5795

127 369 /

310 L

available

Telescopic lever,

electric emptying

251 / 100 / 117 cm

400 371 805 5801

127 370 /

MINIMAL TURNING CIRCLE FOR TOP MOWING RESULTS





HYDRO DRIVE THANKS TO HYDRO-GEAR

As one of its key features, our tractors include a high-quality Hydro-Gear® transmission and thus can ensure the very best driving experience in even the most difficult situations. The hydrostatic transmission from Hydro-Gear® was developed, tested and built to ensure reliable, quiet and yet extremely precise performance for years to come. The star feature of our two top models - the T20 and T23 is the G700 transmission series. With its rugged cast aluminium housing and improved internal components, as well as solid

G700

1" wheel shafts, the G700 offers the best performance in all situations, and over a long period of time. An external oil filter makes maintenance easier, while the integrated oil pump ensures that the main hydraulic elements are always supplied with sufficient oil to ensure smooth, low-noise operation with less wear and tear on the components. All in all, it's the best of the best.







TRACTORS	T 15-93.9 HDS-A	22-111. / HUS-A V2 13-93.7 HD	T 15-93.7 HD-A	T 16-93.7 HD V2	T 15-103.7 HD-A	T 16-103.7 HD V2	T 16-95.6 HD V2	16-105.6 HD V2	20-105.6 HD V2	20-105.6 HDE V2	22-110.0 HDH-A V2	23-125.6 HD V2	
ACCESSORIES Bumper	<u> </u>		—	—	F	<u> </u>	Ė	Ė	Ë	Ë	<u> </u>		
Art. no. 119 658, EAN no. 400 371 835 3464	~	*	*	*	*	*	~	*	*	*	*	*	~
Electric grass catcher box emptying Art. no. 119 602, EAN no. 400 371 835 2948	-	-	-	-	_	-	-	~	~	~	~	-	✓
Mulching kit for 93/95 cm Art. no. 118 885, EAN no. 400 371 834 5643	-	_	~	•	~	-	-	~	-	-	-	-	_
Mulching kit for 103/105 cm Art. no. 119 656, EAN no. 400 371 835 3440	-	_	_	_	_	~	~	_	~	~	~	_	_
Premium deflector Art. no. 119 606, EAN no. 400 371 835 2986	-	_	-	-	_	-	-	~	~	~	~	-	✓
Comfort deflector Art. no. 127 488, EAN no. 400 371 805 9281	-	_	~	~	~	~	~	_	-	-	_	-	_
Premium tow hitch Art. no. 119 608, EAN no. 400 371 835 3006	-	-	_	_	_	-	-	~	~	~	~	_	✓
Comfort tow hitch Art. no. 119 831, EAN no. 400 371 835 5109	~	~	~	~	~	~	~	_	-	-	_	_	_
Lawn roller GW100 Art. no. 130 539, EAN no. 576 972 033 0617	~	~	~	~	~	~	~	~	~	~	~	~	~
Combi-Trailer CT300 Comfort Art. no. AK27300C, EAN no. 506 036 621 2115	~	~	~	~	~	~	~	_	-	-	-	-	_
Combi-Trailer CT400 Premium Art. no. AK27400P, EAN no. 506 036 621 2122	-	-	_	-	-	-	-	~	~	~	~	~	~
Retrofitting kit for LED lights Art. no. 119 832, EAN no. 400 371 835 5116	~	~	~	~	~	~	~	~	~	~	~	~	~

III Conture III Street Peace To 200



COMBI-TRAILER CT 300

Max. load weight: 300kg Carrying capacity: 10 cu.ft. (heaped) 285 Litres



NEW

COMBI-TRAILERS

The combi-trailers can either be pushed manually like a wheel barrow or alternativley towed using your garden tractor. The bed can also be tipped for

COMBI-TRAILER CT 400

Max. load weight: 400kg Carrying capacity: 10 cu.ft. (heaped) / 285 Litres

ACCESSORIES



LAWN ROLLER GW100

Working width: 98 cm Working weight: 140 kg (water inside), 235 kg (sand inside)





MULCHING INSERT



BUMPER



RETROFITTING KIT For Led Lights



DEFLECTOR





^{*} not available for all models

RIDE-ON

LAWNMOWERS

R 7-63.8 A

Small is beautiful

- Ideal for narrow garden passages with a total width of just 80 cm
- Highly manoeuvrable and compact
- Dynamic ride-on mower for angular areas and obstacles
- 62 cm cutting width
- 4.2 kW AL-KO Pro engine
- | Precision mowing results and dense and damp grass



YOUR ADVANTAGES

- | Ergonomic and easy-to-access controls
- Reverse mowing at full speed
- Ideal for narrow garden passages thanks to a total width of just 80 cm



R 7-65.8 HD

Manoeuvrable and fun to use

- Hydrostatic drive
- Ergonomic controls
- Additional transmission gearing for optimal steering
- Grass catcher box fill level indicator
- Boosted comfort
- Powerful Briggs & Stratton engine
- Infinitely variable transmission
- Reverse mowing





RIDE-ON Lawnmowers	R 7-63.8 A	R 7-65.8 HD
Engine	AL-KO Pro 225 (1 cylinder)	Briggs & Stratton 950 E (1 cylinder)
ccm / kW / rpm	224 / 4.2 / 3000	223 / 4.0 / 3000
Cutting width/ mowing circle radius	62/63 cm	62/63 cm
Area coverage	2500 m²	3000 m²
Cutting height/height adjustment	2.5–7.5 cm / central, 4-stage	2.5–7.5 cm / central, 4-stage
Transmission (forward/reverse)	Manual gearbox (F: 4 / R: 1)	Foot hydrostatic (T1)
Speed forwards/ reverse	0-4.5 / 0-1.5 km/h	0–6.2 / 0–3.8 km/h, infinitely variable

Sheet steel / 1 blade

130 I

11 x 4.0-5 /

13 x 5.0-6

127 486 /

400 371 805 9304

COMFORT

Mowing deck/blades

Grass catcher box

Wheel diameter

(mm front/rear)

Art. no. /

EAN no.

PREMIUM

Sheet steel / 1 blade

130 I

11 x 4.0-5 / 13 x 5.0-6

127 487 /

400 371 805 9298

ACCESSORIES

DEFLECTOR

for the R 7 ride-on lawnmower Art. no. 127534 / EAN no. 400 371 805 9793











EVERYTHING UNDER CONTROL

You can check the battery's current charge level by simply pressing a button. Thanks to lithium-ion technology, it can be charged quickly at any time. A complete charge only takes about one and a half hours.



BE ON THE SAFE SIDE

To prevent the motor from starting unintentionally, all lawnmowers are fitted with a safety key. The motor will only start when you insert this key and turn it. After removing the key, you can walk away from the mower without any worries.



EASY HANDLING

You can achieve perfect mowing results with ease thanks to the central cutting height adjustment. You can select the right cutting height easily using an integrated lever.

BATTERY LAWNMOWERS









BATTERY LAWNMOWERS









INCLUDING BATTERY AND CHARGER	34.8 Li	3.29 Li	3.85 Li	42.9 Li	42.9 Li SP	46.9 Li SP
Cutting width	34 cm	32 cm	37 cm	42 cm	42 cm	46 cm
For lawns of max. size	150-200 m ²	250 m ²	250 m ²	400 m ²	400 m ²	500 m ²
Function	2INONE function	2INONE function	2INONE function	2INONE function	2INONE function	2INONE function
Cutting height / cutting height adjustment	25–75 mm / central, 6-stage	25–65 mm / central, 5-stage	25–75 mm / central, 6-stage	30–75 mm / central, 7-stage	30–75 mm / central, 7-stage	30–75 mm / central, 7-stage
Battery type	Lithium-ion, 20 V max. (2.5 Ah)	Lithium-ion, 40 V max. (4.0 Ah)				
Max. running / charging time of battery	150 minutes	90 minutes	90 minutes	90 minutes	90 minutes	90 minutes
Battery / charger included	2x 2.5 Ah / 1	1x 4.0 Ah / 1				
Wheel drive	_	_	_	_	1-speed	1-speed
Mower deck	Plastic PP	Plastic PP	Plastic PP	Steel plate	Steel plate	Steel plate
Volume of grass catcher box	30 L	30 L	45 L	60 L	60 L	60 L
Approx. weight	12 kg	12 kg	17 kg	23 kg	23 kg	26 kg
Mulching function	-	_	_	_	-	_
Art. no. / EAN no.	113 540 / 400 371 805 7584	113 663 / 400 371 805 9106	113 278 / 400 371 805 5009	113 694 / 400 371 805 9595	113 695 / 400 371 805 9601	113 714 / 400 371 806 0218

WITHOUT BATTERY A	ND CHARGER					
Art. no. /	113 624 /	113 699 /	113 619 /	113 688 /	113 689 /	113 690 /
EAN no.	400 371 805 8789	400 371 805 9762	400 371 805 8703	400 371 805 9311	400 371 805 9328	400 371 805 9335

REPLACEMENT BLAI	DE						
Art. no.	418 144	442 702	413 867	492 542	492 542	492 446	

ELECTRIC LAWNMOWERS














The integrated carry handle makes transport easy. The grass catcher is easy to remove, and thanks to the folding handlebar the lawnmower can be stored away quickly and in a compact way.



BENEFITS

- Central cutting height adjustment
- Height-adjustable handlebar for the 40 E model
- | Ergonomic handlebar with soft grip

MULCHING ON DEMAND

Just mount the mulching insert without the need for tools and work the fine grass clippings into the lawn as a natural fertiliser (40 E Comfort).



	34 E Comfort	40 E Comfort
Category	COMFORT	COMFORT
Cutting width	34 cm	40 cm
For lawns of max. size	300 m ²	600 m ²
Function	2INONE function	3INONE function
Cutting height / cutting height adjustment	28–68 mm / central, 6-stage	28–68 mm / central, 6-stage
Induction motor	Electric, 1200 W	Electric, 1400 W
Wheel diameter, front / rear	145 / 155 mm	155 / 190 mm
Mower deck	Plastic PP	Plastic PP
Volume of grass catcher box	37 L	43 L
Approx. weight	15 kg	19 kg
Mulching function	-	✓
Art. no. / EAN no.	112 857 / 400 371 804 3501	112 858 / 400 371 804 3594

REPLACEMENT BLADE				
Art. no.	463 800	463 915		





CONVENIENT **HEIGHT ADJUSTMENT**

The central or individual wheel adjustment allows all models to be set to the desired cutting height in next to no time.



GETTING THE JOB DONE WITH EASE

The tyres on AL-KO petrol lawnmowers protect the lawn and ensure optimum mowing comfort. The drive of the XL/ XXL rear wheels also guarantee the best traction on the lawn.



THE BEST **RESULTS**

Whether you prefer mowing and grass catching, mulching or side discharge, our innovative mower decks guarantees you the best lawncare results. Our extensive range of accessories offers the right solution for every need.

PETROL LAWNMOWERS









Optimum mowing and catching results thanks

- to the aerodynamic deck shape Front carry handle for easy portability*
- High-quality steel plate deck
- Wheel drive*
- OHV engine with primer for easy starting
- Central cutting height adjustment
- * not available for all models







PETROL	Easy 4.20	Easy 4.60	Easy 5.10
LAWNMOWERS	P-S	SP-S	SP-S
Category	EASY	EASY	EASY
Cutting width	42 cm	46 cm	51 cm
For lawns of max. size	800 m ²	1400 m ²	1800 m ²
Function	2INONE function	2INONE function	4INONE function
Cutting height / cutting height adjustment	30–75 mm / central, 7-stage	30–75 mm / central, 7-stage	30–75 mm / central, 7-stage
Motor ccm / kW / rpm	AL-KO Tech 140 140 / 2.0 / 2900	AL-KO Tech 140 140 / 2.0 / 2900	AL-KO Tech 160 160 / 2.3 / 2900
Wheel drive	_	1-speed	1-speed
Wheel diameter, front / rear	175 / 200 mm	200 / 250 mm	200 / 250 mm
Mower deck	Steel plate	Steel plate	Steel plate
Volume of grass catcher box	50 L	60 L	60 L
Approx. weight	23.1 kg	28.1 kg	31.8 kg
Mulching function	-	-	✓
Side discharge	_	-	✓
Art. no. / EAN no.	113 794 / 400 371 806 0843	113 795 / 400 371 806 0850	113 796 / 400 371 806 0867

REPLACEMENT BLADE			
Art. no.	492 242	492 208	492 209

HIGHLINE PETROL LAWNMOWER







PETROL LAWNMOWERS









READY START/QUICK START

Thanks to the ready start/quick start system, the Briggs & Stratton EXi and the AL-KO Pro QSS motors can be started quickly and easily. No priming and no choke required.













PETROL LAWNMOWERS









READY START/QUICK START

Thanks to the ready start/quick start system, the Briggs & Stratton EXi and the AL-KO Pro QSS motors can be started quickly and easily. No priming and no choke required.

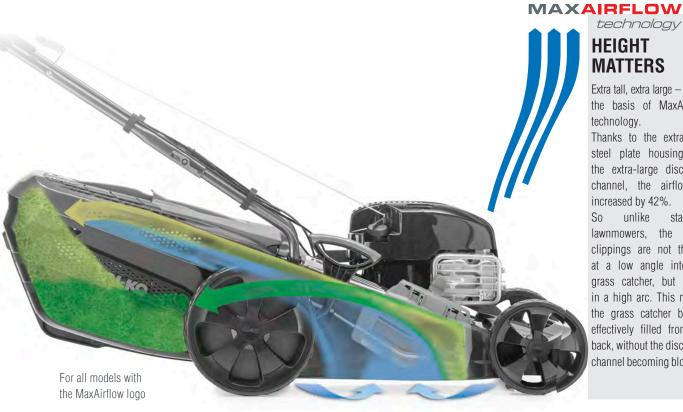






MAXAIRFLOW TECHNOLOGY

PERFECT AIR AND FLOW **CHARACTERISTICS**



technology HEIGHT

Extra tall, extra large – that's the basis of MaxAirflow technology.

Thanks to the extra-high steel plate housing and the extra-large discharge channel, the airflow is increased by 42%.

unlike standard lawnmowers, the grass clippings are not thrown at a low angle into the grass catcher, but rather in a high arc. This means the grass catcher box is effectively filled from the back, without the discharge channel becoming blocked.



FULL BOX, **FEWER STOPS**

MaxAirflow technology means that the lawn clippings are thrown to the back of the grass catcher box, meaning it can be filled to the top and doesn't have to be emptied so often.



OPTIMUM GRASS CATCHING

The perfectly filled box also collects grass cuttings from the discharge channel thanks to the integrated box tongue.



NO MORE GREEN FINGERS

Thanks to MaxAirflow technology, it is possible to mow even long, damp grass, without leaving clumps behind on the ground or blocking the discharge channel. This way, you can avoid getting your hands dirty as well.

INNOVATIVE ELECTRIC STARTER

CONVENIENT START-UP AT THE TURN OF A KEY





INSTART TECHNOLOGY *

A new generation of engines from Briggs & Stratton are used in our top-of-the-line lawnmowers complete with electric start. The energy required for starting is provided by a lithium-ion battery that charges in no time thanks to an external charger. A single battery charge is usually enough for all engine starts in a single lawnmowing season. Subsequent charges of 10 minutes apiece enables a further 20 engine starts. A full battery charge is enough to power up to 150 starts.

* not available for all lawnmower models



NO MORE OIL CHANGES

Thanks to the innovative design and optimised air cooling, Briggs & Stratton EXi and inStart engines use significantly less oil than comparable 4-stroke engines. Due to lower heat transfer, the lubricating properties of the oil also remain effective for longer, so you can top up the oil instead of changing it.



QUICK, RELIABLE **START-UP**

Once the lithium-ion battery is charged and inserted, all you have to do is turn the key switch to start the motor. So no more strenuous cord-pulling to start the engine, and re-starting the mower after emptying the grass catcher is child's play thanks to the electric starter.



COMPACT POWER PACK

Perhaps the best way of describing the powerful battery used with the engine is "small is beautiful". Its compact size means it can be removed and put back easily. Even after long periods without charging (e.g. in winter), you can start charging your battery up in just a few minutes and as frequently as you like.



	Highline 42.7 P-A	Highline 42.7 SP-A	Highline 42.7 P	Highline 42.7 SP	Highline 46.8 P-A
Cutting width	42 cm / 16"	42 cm / 16"	42 cm / 16"	42 cm / 16"	46 cm /18"
For lawns of max. size	800 m ²	1000 m ²	800 m ²	1000 m ²	1100 m ²
Function	3INONE function	3INONE function	3INONE function	3INONE function	3INONE function
Cutting height / cutting height adjustment	25–75 mm / individual wheel, 7-stage	25–75 mm / 3 lever, 7-stage	25–75 mm / individual wheel, 7-stage	25–75 mm / 3 lever, 7-stage	25–75 mm / individual wheel, 7-stage
Engine ccm / kW / rpm	AL-KO Pro 125 123 / 2.0 / 2800	AL-KO Pro 125 123 / 2.0 / 2800	Briggs & Stratton 450E 125 / 1.8 / 2900	Briggs & Stratton 450E 125 / 1.8 / 2900	AL-KO Pro 145 QSS 139 / 2.1 / 2800
Wheel drive	_	1-speed	_	1-speed	-
Wheel diameter, front / rear	180 / 205 mm	180 / 220 mm	180 / 205 mm	180 / 220 mm	180 / 205 mm
Mower deck	Steel plate	Steel plate	Steel plate	Steel plate	Steel plate
Volume of grass catcher box	65 L	65 L	65 L	65 L	70 L
Approx. weight	26 kg	28 kg	26 kg	28 kg	27 kg
Mulching function	✓	✓	✓	✓	✓
Side discharge	-	-	-	_	-
Art. no. / EAN no.	119 811 / 400 371 835 4928	119 804 / 400 371 835 4850	119 803 / 400 371 835 4843	119 805 / 400 371 835 4867	119 902 / 400 371 835 5628

463 719

440 125

463 719

REPLACEMENT BLADE

463 719

463 719

Art. no.



		NEW NEW		
Highline 46.8 SP-A	Highline 46.7 SP	Highline 46.0 SP-H	Highline 476 SPi	Highline 477 VS
46 cm /18"	46 cm /18"	46 cm /18"	46 cm /18"	46 cm /18"
1400 m ²	1400 m ²	1400 m ²	1400 m²	1400 m²
4INONE	4INONE	4INONE	4INONE	4INONE
function	function	function	function	function
30–80 mm / central, 7-stage	30–80 mm / central, 7-stage	30–80 mm / central, 7-stage	30–80 mm / central, 7-stage	30–80 mm / central, 7-stage
AL-KO Pro 145 QSS 139 / 2.1 / 2800	Briggs & Stratton 575 EX 140 / 2.0 / 2800	Honda GCVx 145 145 / 2.7 / 2900	Briggs & Stratton 675 InStart 163 / 2.6 / 2800	Briggs & Stratton 650EXi RS 140 / 2.2 / 2900
1-speed	1-speed	1-speed	1-speed	VarioSpeed
200 / 280 mm	200 / 280 mm	200 / 280 mm	200 / 280 mm	200 / 280 mm
Steel plate	Steel plate	Steel plate	Steel plate	Steel plate
70 L	70 L	70 L	70 L	70 L
27 kg	32 kg	32 kg	37 kg	35 kg
✓	✓	✓	✓	✓
✓	✓	✓	✓	✓
119 903 / 400 371 835 5635	119 809 / 400 371 835 4904	119 971 / 400 371 835 6188	119 737 / 400 371 835 4171	119 768 / 400 371 835 4485
440 125	440 125	440 125	440 125	440 125



			NEW	
	Highline 51.8 SP-A	Highline 51.7 SP	Highline 51.0 SP-H	Highline 527 VS
Cutting width	51 cm / 20"	51 cm / 20"	51 cm / 20"	51 cm / 20"
For lawns of max. size	1800 m ²	1800 m ²	1800 m ²	1800 m ²
Function	4INONE function	4INONE function	4INONE function	4INONE function
Cutting height / cutting height adjustment	30–80 mm / central, 7-stage	30–80 mm / central, 7-stage	30–80 mm / central, 7-stage	30–80 mm / central, 7-stage
Engine ccm / kW / rpm	AL-KO Pro 145 QSS 139 / 2.1 / 2800	Briggs & Stratton 650 EXi 163 / 2.4 / 2800	Honda GCVx 170 167 / 3.2 / 2900	Briggs & Stratton 675 EXi 163 / 2.6 / 2800
Wheel drive	1-Speed	1-speed	1-speed	VarioSpeed
Wheel diameter, front / rear	200 / 280 mm	200 / 280 mm	200 / 280 mm	200 / 280 mm
Mower deck	Steel plate	Steel plate	Steel plate	Steel plate
Volume of grass catcher box	70 L	70 L	70 L	70 L
Approx. weight	36 kg	37 kg	38 kg	32 kg
Mulching function	✓	✓	✓	✓
Side discharge	✓	-	✓	✓
Art. no. / EAN no.	119 904 / 400 371 835 5642	119 813 / 400 371 835 4942	119 970 / 400 371 835 6151	119 815 / 400 371 835 4966

REPLACEMENT BLADE				
Art. no.	440 126	440 126	440 126	440 126



ACCESSORIES FOR ALL LAWNMOWERS



440 126

4-STROKE LAWNMOWER OIL, SAE 30, 0.6 L

Art. no. 112 888 / EAN no. 400 371 804 3952

4-STROKE LAWNMOWER OIL 10W40, 1.0 L

(semi-synthetic high-performance oil) Art. no. 112 901 EAN no. 400 371 804 4089

ENGINE SERVICE SET, 3-PART

For easy oil changes Art. no. 106 118 / EAN no. 400 371 800 5172

NEW				
Highline 520 VS-H	Highline 528 VSi			
51 cm / 20"	51 cm / 20"			
1800 m ²	1800 m ²			
4INONE	4INONE			
function	function			
30–80 mm / central, 7-stage	30–80 mm / central, 7-stage			
Honda GCVx 170 167 / 3.2 / 2900	Briggs & Stratton 675iS 163 / 2.6 / 2800			
VarioSpeed	VarioSpeed			
200 / 280 mm	200 / 280 mm			
Steel plate	Steel plate			
70 L	70 L			
37kg	40 kg			
✓	✓			
✓	✓			
119 972 / 400 371 835 6175	119 845 / 400 371 835 5246			

440 126











Ecologically conscious lawncare thanks to organic fertiliser and thus no need to dispose of grass clippings



XL wheels – gentle on your lawn and featuring a sleek design

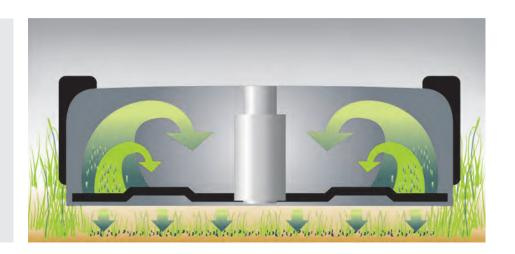


MULCH MOWERS

ENVIRONMENTALLY FRIENDLY LAWNCARE

HOW DOES MULCHING WORK?

During mulch-mowing, the cut blades of grass are thrown upwards within the mower deck, finely shredded by a special blade and blown back onto the turf as a natural fertiliser - this returns natural nutrients to the lawn and protects it against drying out.



YOUR ADVANTAGES

- XL wheels that are gentle on your lawn
- Convenient cutting height adjustment
- Ergonomic handlebar
- **2INONE** function (mulch moving and side discharge)



QUICK **HEIGHT ADJUSTMENT**

The cutting height can be changed on each axle quickly and easily. The fullwidth axles offer stability and perfectly straight wheel motion.



MULCHING OR SIDE DISCHARGE

If necessary, e.g. when the grass is very long after returning from holidays, or when working on pastures or orchards, the mulch mower can easily be converted to the side discharge function.



FRONT WHEEL DRIVE

The energy-saving alternative is useful primarily on hilly terrain. When manoeuvring, the front wheels can be lifted clear off the ground with the drive still activated, allowing the mower to be turned (SP-A model).

THE BIGGER, THE BETTER

The tyres protect the lawn and ensure optimal mowing comfort. The driven XL front wheels of the SP model also guarantee optimal traction on your lawn and help you get the job done with ease.







MULCH MOWERS	468 P-A BIO Silver	468 SP-A BIO Silver
Cutting width	46 cm	46 cm
For lawns of max. size	1100 m ²	1400 m ²
Function	2INONE	ZINONE
Tunotion	function	function
Cutting height / cutting height adjustment	30-85 mm / wheel axle, 4-stage	30-85 mm / wheel axle, 4-stage
Engine ccm / kW / rpm	AL-KO Pro 125 Quick Start (QSS) 123 / 1.9 / 2850	AL-KO Pro 145 Quick Start (QSS) 139 / 2.1 / 2850
Wheel drive	-	1-speed
Mower deck	Steel plate	Steel plate
Wheel diameter,	205 / 205 mm	220 / 205 mm,
front / rear	203 / 203 111111	ball-bearing mounted at the front
Approx. weight	22.6 kg	26.9 kg
Art. no. /	119 836 /	119 835 /
EAN no.	400 371 835 5154	400 371 835 5147

REPLACEMENT BLADE		
Art. no.	470 389	470 389



HAND LAWNMOWERS

THE PERFECT GOLF GREEN FOR AT HOME



Exceptional mowing results thanks to the 5 blades



Extraordinarily comfortable handling



Zero-maintenance and durable



Emissions-free, zero-noise, no exhaust fumes, no engine







MANOEUVRABLE ON THE LAWN

The single-axle design of the AL-KO hand lawnmower ensures extreme manoeuvrability and also comfortably compensates for uneven ground.



SPECIAL CYLINDER

The high-quality 5-blade mowing cylinder made of hardened special steel ensures a perfect cut and uniform filling of the grass catcher box.



SIMPLE STORAGE

Thanks to the integrated quick-lock, the hand lawnmowers can easily be folded together to save space (only with Soft Touch 380 HM Premium).



Soft Touch 2.8 HM Classic

- 28 cm cutting width
- 150 m² lawns
- Zero-contact, lawn-preserving blade technology
- | Lightweight and manoeuvrable only 7 kg in weight
- XXL wheels for high user comfort





Soft Touch 380 HM **Premium**

- 38 cm cutting width
- 250 m² lawns
- Zero-contact, lawn-preserving blade technology
- XXL wheels for high user comfort
- Incl. folding handlebar for compact storage



FUNCTIONAL DESIGN

Lightweight, robust housing with a sleek design and XXL wide tyres. The rubber bumper protects the housing from bumps and scratches.

HIGH-PRECISION TRIMMING

With a hand lawnmower, you can cut the grass blades as precisely as if you were using scissors. This is largely thanks to the cutting mechanism itself: the mowing cylinder and the lower blade do not come into contact, which means the mower is particularly gentle on the lawn.



	Soft Touch 2.8 HM Classic	Soft Touch 38 HM Comfort	Soft Touch 380 HM Premium
Cutting width	28 cm	38 cm	38 cm
For lawns of max. size	150 m ²	250 m ²	250 m ²
Cutting height / cutting height adjustment	14-35 mm / 4-stage	14–35 mm / 4-stage	14-35 mm / 4-stage
Mowing cylinder	128 mm / 5 steel blades	128 mm / 5 steel blades	128 mm / 5 steel blades
Blade technology	Cylinder, contactless	Cylinder, contactless	Cylinder, contactless
Wheel diameter	220 mm	220 mm	220 mm
Approx. weight	7.0 kg	7.9 kg	9.4 kg
Art. no. / EAN no.	112 664 / 400 371 804 0258	112 663 / 400 371 804 0241	112 665 / 400 371 804 0265

GRASS CATCHER BOX			
Volume of grass catcher box	23 L	41 L	41 L
Art. no. /	112 730 /	112 731 /	112 731 /
EAN no.	400 371 804 1279	400 371 804 1286	400 371 804 1286

SCARIFIERS

PERFECT PREPARATION FOR YOUR OUTDOOR SUMMER EXPERIENCES



Once a year, but done right!



A practical solution – stowed away quickly and easily



Lightweight and comfortable





WHY SCARIFY?

In addition to regular mulching, lawns should always be scarified in the spring or autumn to allow the lawn to "breathe". The steel blades of the scarifier penetrate the turf and remove lawn thatch, moss and plant remains. After scarifying, the area should be fertilised directly, re-seeded and thoroughly watered.



SCARIFYING OR AERATING

The roller is easy to convert from a scarifying roller with 3-stage steel blades to an aerator roller with efficient steel spring tines - complete lawn care in one machine.



SCARIFIERS

SCARIFYING AND AERATING IN A SINGLE TOOL









AERATOR ROLLER for SF 4036 Art. no. 113 621



	ELECTRIC	BATTERY	PETROL
	38 E Combi Care Comfort	SF 4036	38 P Combi Care Comfort
For lawns of max. size	800 m²	250 m²	1200 m²
Drive	1300 W	Lithium-ion 40 V max. 4.0/5.0 Ah (battery, charger not included)	AL-KO 144 F 53 ccm / 1.3 kW 6100 rpm
Approx. battery run time	-	4.0Ah 10 mins / 5.0Ah 15 mins	-
Function	SINONE	SINONE	SINONE
i unction	function	function* (accessory available)	function
Scarifying roller	14 steel blades	12 steel blades	14 steel blades
Scarifying working width	38 cm	36 cm	38 cm
Lawn rake	24 steel spring tines	*Optional accessory	24 steel spring tines
Lawn raking width	37 cm	36 cm **accessories	37 cm
Depth adjustment	Central, 5-stage	Central, 5-stage	Central, 5-stage
Housing	Plastic	Plastic	Plastic
Volume of grass catcher box	55 L	50 L	55 L
Approx. weight	15.1 kg	11.7 kg	22 kg
Art. no. / EAN no.	112 910 / 400 371 804 4249	113 574 / 400 371 805 7775	112 799 / 400 371 804 2238



SCYTHE MOWERS

THE VERY BEST HANDLING ON ROUGH TERRAIN




Makes mowing easier even on rough terrain and tall grass



Height-adjustable and with vibration damping



Specially hardened, and therefore extremely durable, blades





SCYTHE MOWERS

YOUR **ADVANTAGES**







- **INFINITELY VARIABLE OUTSOLES**
- **MOVING GRASS DEFLECTOR** FOR PERFECT DISCHARGE
- **HEIGHT-ADJUSTABLE** AND VIBRATION-DAMPING **HANDLEBAR**







TAKING ON ALL TASKS

Whether trimming along a flower bed, a fence, a wall, or even underneath a garden bench, our grass trimmers provide the ability to complete all these tasks in comfort.



VERSATILE IN ALL DIRECTIONS

The ability to turn the trimmer head through 180° means that all lawn edges can be cut accurately. The telescopic aluminium shaft and the flexible handle (depending on the model) ensure the right length and working position.



COMFORTABLE TO USE IN ANY TASK

Our grass trimmers are equipped with loop handles. This provides maximum control when carrying out precise trimming work

ELECTRIC GRASS TRIMMERS









BATTERY GRASS TRIMMERS & BRUSHCUTTER









Can be used with Energy Flex BBA 40 battery belt ▶ Page 17





	ELECTRIC				
	GTE 350 Classic	GT 450 Comfort	GT 550 Premium		
Cutting width	25 cm	30 cm	30 cm		
Line type	Nylon double line	Nylon double line	Nylon double line		
Line feed	Bump feed	Bump feed	Bump feed		
Spare line holder	-	✓	✓		
Drive	Electric, 350 W	Electric, 450 W	Electric, 550 W		
Shaft tube	Telescopic, aluminium	Telescopic, aluminium	Telescopic, aluminium		
Extra handle	✓ adjustable	✓ adjustable	✓ adjustable		
Height-adjustable handle	✓ adjustable	✓ adjustable	✓ adjustable		
Pivoting cutting head	-	✓	✓		
Carry strap	_	_	-		
Approx. weight	2.3 kg	2.9 kg	3.0 kg		
Art. no. / EAN no.	112 928 / 400 371 804 4928	112 929 / 400 371 804 4935	112 926 / 400 371 804 4904		

REPLACEMENT LINE HEAD			
Art. no. /	112 966 /	112 966 /	112 966 /
EAN no.	400 371 804 5727	400 371 804 5727	400 371 804 5727

	BATTERY			
	GT 2025	GT 2025 Kit	GT4030	40 BCK
Range	Easy Flex	Easy Flex	Energy Flex	Energy Flex
Cutting width	25 cm	25 cm	30 cm	Nylon Line 30 cm / Blade 23cm
Line / Blade type	Nylon single line	Nylon single line	Nylon single line	Nylon double line / 3 tooth
Line feed	Bump feed	Bump feed	Bump feed	Bump feed
Spare line holder	✓	✓	✓	-
Drive	Battery, lithium-ion, 20 V max. (2.5 Ah / 5.0 Ah)	Battery, lithium-ion, 20 V max. (2.5 Ah / 5.0 Ah)	Battery, lithium-ion, 40 V max. (4.0 Ah / 5.0 Ah)	Battery, lithium-ion, 40 V max. (4.0 Ah / 5.0 Ah)
Max. battery charge time	2.5 Ah: 50 minutes / 5.0 Ah: 100 minutes	2.5 Ah: 50 minutes / 5.0 Ah: 100 minutes	4.0 Ah: 90 minutes / 5.0 Ah: 120 minutes	4.0 Ah: 90 minutes / 5.0 Ah: 120 minutes
Approx. battery run time	2.5 Ah: 30 minutes / 5.0 Ah: 50 Minutes	2.5 Ah: 30 minutes / 5.0A h: 50 Minutes	4.0 Ah: 60 Minutes 5.0 Ah 80 Minutes	4.0 Ah: 30 Minutes 5.0 Ah 40 Minutes
Battery / charger included	-/-	1 x 2.5 Ah battery / 1 charger	-/-	-/-
Shaft tube	Telescopic, aluminium	Telescopic, aluminium	Telescopic, aluminium	Aluminium
Extra handle	✓ adjustable	✓ adjustable	✓ adjustable	-
Height-adjustable handle	✓	✓	✓ adjustable	✓ adjustable
Pivoting cutting head	✓	✓	✓	✓
Accepts Other Attachments	_	-	-	✓
Approx. weight	2.1 kg (without battery) 2.4 kg (with battery)	2.1 kg (without battery) 2.4 kg (with battery)	2.4 kg (without battery) 3.9 kg (with battery)	2.4 kg (without battery) 3.9 kg (with battery)
Art. no. / EAN no.	113 535 / 400 371 805 7539	113 633 / 400 371 805 8840	113 608 / 400 371 805 8437	AK40BCK /

REPLACEMENT LINE HEAD					
Art. no. /	112 969 /	112 969 /	113 349 /	113 478 - Line head	
EAN no.	400 371 804 5758	400 371 804 5758	400 371 805 5627	113 479 - Blade	







MULTI-TOOL

BATTERY



GTA 4030 trimmer attachment

With extra handle and line spool with tap mechanism



BCA 4030 brushcutter and trimmer attachment

With extra handle, blade and line spool with bump feed



CSA 4020 pruner attachment

With 70 cm extension shaft and carry strap




HTA 4045 long reach hedge trimmer

With 70 cm extension shaft and carry strap







MT 40 Attachments	GTA 4030	BCA 4030
Cutting width	30 cm	30 cm line 23 cm blade
Line type	Nylon line	Nylon line
Line feed	Bump feed	Bump feed
Max. battery charge time	4.0 Ah: 90 minutes 5.0 Ah: 120 minutes	4.0 Ah: 90 minutes 5.0 Ah: 120 minutes
Approx. battery run time	4.0 Ah: 30 minutes 5.0 Ah: 40 minutes	4.0 Ah: 30 minutes 5.0 Ah: 40 minutes
Battery / charger included	-/-	-/-
Extra handle	✓ adjustable	✓ adjustable
Pivoting cutting head	_	-
Approx. weight (without battery)	1.8 kg	1.8 kg
Art. no. / EAN no.	113 614 / 400 371 805 8499	113 615 / 400 371 805 8505

MT 40 Attachments	CSA 4020	HTA 4045
Cutting length	200 mm	450 mm
Tooth gap	-	20 mm
Max cut diameter	100 mm	-
Working height	up to 4 m	up to 3.5 m
Max. battery charge time	4.0 Ah: 90 minutes 5.0 Ah: 120 minutes	4.0 Ah: 90 minutes 5 .0Ah: 120 minutes
Approx. battery run time	4.0 Ah: 20 minutes 5.0 Ah: 30 minutes	4.0 Ah: 60 minutes 5.0 Ah: 75 minutes
Battery / charger	-/-	-/-
Speed	4.2 m/s	1300 rpm
Cutting method	Chain	Counter-rotating safety blades
Approx. weight (without battery)	2.2 kg	2.3 kg
Art. no. / EAN no.	113 612 / 400 371 805 8475	113 613 / 400 371 805 8482

MULTI-TOOL SPARE PARTS

BATTERY MULTI-TOOL

REPLACEMENT LINE SPOOL

for GTA 4030 (set of 2) Art. no. 113 349 / EAN no. 400 371 805 5627

REPLACEMENT LINE SPOOL

for BCA 4030 (set of 2) Art. no. 113 478 / EAN no. 400 371 805 6631

REPLACEMENT BLADE

for BCA 4030 Art. no. 113 479 / EAN no. 400 371 805 6648

REPLACEMENT CHAIN

for CSA 4020 Art. no. 113 526 / EAN no. 400 371 805 7508

REPLACEMENT BAR

for CSA 4020 Art. no. 113 534 / EAN no. 400 371 805 7515

Batteries/charger ▶ Page 15

Extra chain oils ▶ Page 119







Combi BF 5002-R I

- | The all-rounder
- Extra-powerful combi tool with scythe, mower, tiller and ridge plough attachments
- Ideal for lawncare, working the soil and ensuring precision results
- Can be combined with four different attachments

COMBI-TOOL	Combi BF 5002-R I		
Engine ccm / kW / rpm	B&S 675 EXi series 163 / 2.74 / 3,200		
Forward/reverse gear	✓ / ✓		
Speed (FG / RG)	2.2 / 1.1 km/h		
Transmission	Oil-bath worm gear, V-belt drive		
Tyre size (inches)	13 x 5.0–6 (pneumatic tyres)		
Handlebar	Height-adjustable, pivoting 180°		
Weight	45.0 kg		
Art. no. / EAN no.	127 470 / 400 371 805 8635		



BASIC TOOL

ATTACHMENT PARTS



CB 870 SCYTHE

Working width 870 mm Art. no. 110 494 / EAN no. 400 371 802 0038



FSM 530 MOWER ATTACHMENT

Working width 530 mm Art. no. 110 739 / EAN no. 400 371 802 4630



CF 500 TILLER

Working width 500 mm Art. no. 110 495 / EAN no. 400 371 802 0045



RIDGE PLOUGH

Art. no. 110 742 / EAN no. 400 371 802 4661

CLEAR AWAY LEAVES IN A SINGLE STEP



Ideal blowing and vacuuming results thanks to the powerful motor



Cable-free, portable and versatile



Manoeuvrable and comfortable to use



LEAF BLOWERS/BLOWER VACUUMS

NO CABLES, PETROL OR EXHAUST FUMES



Batteries/charger

▶ Page 14





Can be used with Energy Flex BBA 40 battery belt ▶ Page 17



Can be used with Energy Flex BBA 40 battery belt ▶ Page 17





	Control of the Contro			
		LB 2060	LB 4060	LBV 4090
	Category	EASY	COMFORT	PREMIUM
4	Battery type	Lithium-ion 20 V max. (2.5 Ah / 5.0 Ah)	Lithium-ion 40 V max. (4 Ah / 5 Ah)	Lithium-ion 40 V max. (4 Ah / 5 Ah)
	Max.battery charge time	2.5 Ah: 50 minutes 5.0 Ah: 100 minutes	4 Ah: 90 minutes 5 Ah: 120 minutes	4 Ah: 90 minutes 5 Ah: 120 minutes
	Approx. battery run time	2.5 Ah: 20 minutes 5.0 Ah: 40 minutes	4 Ah: 40 minutes 5 Ah: 40 minutes	4 Ah: 15 minutes 5 Ah: 20 minutes
	Battery / charger included	-/-	-/-	-/-
	Air speed	up to 200 km/h	115-250 km/h	150-250 km/h
	Flow rate	200 m ³ /h	330 m³/h	350 m³/h
	Pipe attachments	1 (included)	2 (included)	1 (included)
	Control	Infinitely variable	Infinitely variable	Infinitely variable
	Approx. weight	1.2 kg (without battery) 1.5 kg (with battery)	2.2 kg (without battery) 3.6 kg (with battery)	4.5 kg (without battery) 5.9 kg (with battery)
	Art. no. / EAN no.	113 537 / 400 371 805 7553	113 610 / 400 371 805 8451	113 662 / 400 371 805 9090

HEDGE TRIMMERS

PERFECT IN FORM DOWN TO THE LAST METRE



High operating comfort thanks to the ergonomic controls



Perfect cutting results thanks to the diamond-sharpened blades



Highly sturdy and robust









PERFECT CUT, AND PROTECTION

Sustainably sharp, diamond-ground blades ensure a clean cut. The safety guard protects the blade when cutting along ground and walls while the cover can also be used for storage on a wall.



RELAXED WORKING STYLE

Ergonomic controls and a perfectly balanced weight, allows for stress free working. And with the battery models which can be combined with the optional battery belt and adapter, you can get the job done in a relaxed way by doing away with cables.



BEST QUALITY

The high-quality plastic housing is highly sturdy and robust, thus guaranteeing that the hedge trimmer has a long service life. The weight has been distributed perfectly so that the hedge trimmers always sit perfectly in your hand.

ELECTRIC HEDGE TRIMMERS

HT 440 Basic Cut electric hedge trimmer

- With cable strain relief
- 440W electric motor
- With built-in spirit level for the perfect cut
- Impact protection & cover for the blades
- Safety Lock
- 440mm blade length with diamondsharpened cutting blades
- Dual-handed safety switch

HT 550 Safety Cut electric hedge trimmer

- Cable sleeve (safety cable) prevents the cable from being cut unintentionally
- 550W electric motor
- With cable strain relief
- Cutter blade protective casing with wall mount
- With integrated spirit level
- Safety Lock
- 520mm blade length with diamondsharpened cutting blades





- Additional cable sleeve (safety cable) prevents the cable from being cut unintentionally
- 600W electric motor
- With cable strain relief
- Cutter blade protective casing with wall mount
- With integrated spirit level
- Safety Lock
- 600mm blade length with diamondsharpened blades



HT 700 Flexible Cut electric hedge trimmer

- Additional cable sleeve (safety cable) prevents the cable from being cut unintentionally
- 700W electric motor
- With cable strain relief
- Cutter blade protective casing with wall mount
- With integrated spirit level
- Safety Lock
- 650mm blade length with diamondsharpened cutting blades




BATTERY HEDGE TRIMMERS









	ELECTRIC HEDGETRIMMERS				
	HT 440 Basic Cut	HT 550 Safety Cut	HT 600 Flexible Cut	HT 700 Flexible Cut	
Power	440 W	550W	600W	700 W	
Cutting length	440 mm	520 mm	600 mm	650 mm	
Max. tooth gap	16 mm	18 mm	24 mm	24 mm	
Stroke rate	3400 rpm	3200 rpm	3200 rpm	3400 rpm	
Blade type	Diamond-ground	Diamond-ground	Diamond-ground	Diamond-ground	
Cutting mechanism	Counter-rotating safety blades	Counter-rotating safety blades	Counter-rotating safety blades	Counter-rotating safety blades	
Safety cable	-	✓	✓	✓	
Approx. weight	3.2 kg	3.6 kg	4.1 kg	4.5 kg	
Art. no. / EAN no.	112 679 / 400 371 804 0302	112 680 / 400 371 804 0319	112 681 / 400 371 804 0326	112 678 / 400 371 804 0296	



	BATTERY HANDHE	BATTERY HANDHELD HEDGE TRIMMERS			
	HT 2050	HT 2050 Kit	HT4055		
Range	Easy Flex	Easy Flex	Energy Flex		
Power	Lithium-ion 20 V max. (2.5 Ah / 5.0 Ah)	Lithium-ion 20 V max. (2.5 Ah / 5.0 Ah)	Lithium-ion 40 V max. (4.0 / 5.0 Ah)		
Battery / Charger Included	-/-	1 x 2.5 Ah battery / 1x Charger	-/-		
Max. battery charge time	2.5 Ah: 50 minutes 5 Ah: 100 minutes	2.5 Ah: 50 minutes 5 Ah: 100 minutes	4 Ah: 90 minutes 5 Ah: 120 minutes		
Approx. battery run time	2.5 Ah: 45 minutes 5 Ah: 80 minutes	2.5 Ah: 45 minutes 5 Ah: 80 minutes	4 Ah: 120 minutes 5 Ah: 140 minutes		
Cutting length	510 mm	510 mm	550 mm		
Max. tooth gap	15 mm	15 mm	20 mm		
Stroke rate	2200 rpm	2200 rpm	1400 rpm		
Blade type	Diamond-ground	Diamond-ground	Diamond-ground		
Cutting mechanism	Counter-rotating safety blades	Counter-rotating safety blades	Counter-rotating safety blades		
Approx. weight	2.5 kg (without battery) 2.8 kg (with battery)	2.5 kg (without battery) 2.8 kg (with battery)	2.5 kg (without battery) 3.9 kg (with battery)		
Art. no. / EAN no.	113 536 / 400 371 805 7546	113 634 / 400 371 805 8857	113 609 / 400 371 805 8444		



	BATTERY LONG REACH HEDGE TRIMMERS		
	HTA 2050	40 LRK	
Range	Easy Flex	Energy Flex	
Power	Lithium-ion 20 V max. (2.5 Ah / 5.0 Ah)	Lithium-ion 40 V max. (4.0 / 5.0 Ah)	
Battery / Charger Included	-/-	-/-	
Max. battery charging time	2.5 Ah: 50 minutes 5.0 Ah: 100 minutes	4 Ah: 90 minutes 5 Ah: 120 minutes	
Approx. battery run time	2.5 Ah: 45 minutes 5.0 Ah: 80 minutes	4 Ah: 60 minutes 5 Ah: 75 minutes	
Cutting length	510 mm	450 mm	
Max. tooth gap	15 mm	20 mm	
Stroke rate	2200 rpm	1300 rpm	
Blade type	Diamond-ground	Diamond-ground	
Cutting mechanism	Counter-rotating safety blades	Counter-rotating safety blades	
Max. working height	3.5 m	3.5m	
Approx. weight	3.1 kg (without battery)	3.4 kg (without battery)	
Art. no. / EAN no.	113 539 / 400 371 805 7546	AK40LRK /	







GS 7.2 Li multi-cutter

- Can be used for trimming grass and shrubs
- Light and easy to manoeuvre
- No memory effect can be recharged at any time
- Low battery self-discharge
- Long service life
- Includes a useful grass collector and charger



	GS 7.2 Li multi-cutter
Battery type	Lithium-ion (7.2 V / 2.0 Ah)
Shrub cutting blade length	160 mm
Shrub cutting area coverage	32 m ²
Grass shears cutting width	80 mm
Grass shears cutting performance	450 m
Approx. weight	550 g
Art. no. / EAN no.	113 371 / 400 371 805 6136

Extension handle	
Art. no. /	113 477 /
EAN no.	400 371 805 6655

Getting a handle on your trimming range

With the optional extension handle, you can trim for even longer distances with ease, without having to constantly bend over.





PS 2035 plant sprayer

For spraying fruit trees, bushes, ornamental plants or for removing weeds

- Continuous usage lasting up to 9 hours on just one battery charge (2.5 Ah)
- Includes receptacle with measuring indicator and shoulder belt





I EASY **FLEX**

WR 2000 work radio

- USB port and Bluetooth
- 2 X 5 W speakers
- 5 saved radio station settings, frequencies between FM 87.5 and 108 MHz
- I DAB+
- Clock and alarm clock
- Includes power cable





Batteries/charger ▶ Page 14

IIEASY **FLEX**

WL 2020 **LED** spotlight

- 20 W rating
- 3 light settings
- (600, 1000 and 1600 lumens)
- 360° pivoting floodlight

Batteries/charger ▶ Page 14





IIEASY **FLEX**

HS 2015 Handsaw

- Cutting length 120 mm, cutting thickness Ø 60 mm
- Stroke rate 2200 per minute
- Includes 2 metal saw blades

Batteries/charger ▶ Page 14








REPLACEMENT SAW BLADES

2-piece set for HS 2015 Art. no. 113 679 / EAN no. 400 371 805 9274



BATTERY HAND TOOLS

NIMBLE TOOLS FOR YOUR GARDEN







REPLACEMENT BRUSHES FOR MB2010 WEED SWEEPER

2-piece set (1x nylon brush and 1x steel brush) Art. no. 113 717 / EAN no. 400 371 806 0461

	Plant sprayer PS 2035	Work radio WR 2000	LED spotlight WL 2020
Battery type	Lithium-ion, 20 V max. (2.5 Ah)	Lithium-ion 20 V max. (2.5 Ah / 5.0 Ah)	Lithium-ion 20 V max. (2.5 Ah / 5.0 Ah)
Max. battery charging time	2.5 Ah: 50 minutes	2.5 Ah: 50 minutes	2.5 Ah: 50 minutes
Approx. battery run time	2.5 Ah: 60 minutes	2.5 Ah: 480 minutes	2.5 Ah: 330 minutes
Battery / charger included	-/-	-/-	-/-
Approx. weight	2.0 kg (without battery) 2.3 kg (with battery)	4.5 kg (without battery) 4.8 kg (with battery)	1.7 kg (without battery) 2.0 kg (with battery)
Art. no. / EAN no.	Art. no. 113 697 / EAN 400 371 805 9748	Art. no. 113 631 / EAN 400 371 805 8796	Art. no. 113 626 / EAN 400 371 805 8659





Handsaw HS 2015	Weed sweeper MB 2010	Pruner CSA 2020
Lithium-ion 20 V max. (2.5 Ah / 5.0 Ah)	Lithium-ion 20 V max. (2.5 Ah / 5.0 Ah)	Lithium-ion 20 V max. (2.5 Ah / 5.0 Ah)
2.5 Ah: 50 minutes	2.5 Ah: 50 minutes	2.5 Ah: 50 minutes
2.5 Ah: 30 minutes	2.5 Ah: 40 minutes	2.5 Ah: 15 minutes
-/-	-/-	-/-
1.0 kg (without battery) 1.3 kg (with battery)	1.4 kg (without battery) 1.7 kg (with battery)	3.1 kg (without battery) 3.4 kg (with battery)
Art. no. 113 625 / EAN 400 371 805 8642	Art. no. 113 696 / EAN 400 371 805 9731	Art. no. 113 538 / EAN 400 371 805 7560











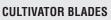
	MH 350-4	MH 5007 R	MH 5065 R
Working area	Small	Medium	Medium - Large
Working width	35 cm	50 cm	55 -75 cm
Engine ccm / kW / rpm	B&S 450 E-series 125 / 1.7 / 3100	B&S 625 EXi series OHV 150 / 2.3 / 2900	B&S 950 Series 208 / 4.15 / 3200
Cultivator blades	4-piece, 25 cm diameter	4-piece, 32 cm diameter	6-piece, 30 cm diameter
Forward gear	✓	✓	✓
Reverse gear	-	✓	✓
Approx. weight	26 kg	39 kg	51 kg
Art. no. / EAN no.	112 644 / 400 371 804 0050	113 620 / 400 371 805 8567	113 276 / 400 371 805 4743





BLADE UNIT EXTENSION

For MH 5007 R Art. no.113 275 EAN no. 400 371 805 4729



For MH 350-4, Art. no.106 676 EAN no. 400 371 801 2224



RIDGE PLOUGH

For MH 5007 R Art. no.113 274 EAN no. 400 371 805 4712

RIDGE PLOUGH

For MH 350-4 Art. no.106 677 EAN no. 400 371 801 2415





GW 50 garden roller

- Handy and sturdy lawn roller made from steel plate - ideal for working in seeds and for compacting the earth
- Can be filled with water or sand
- Adjustable dirt wiper

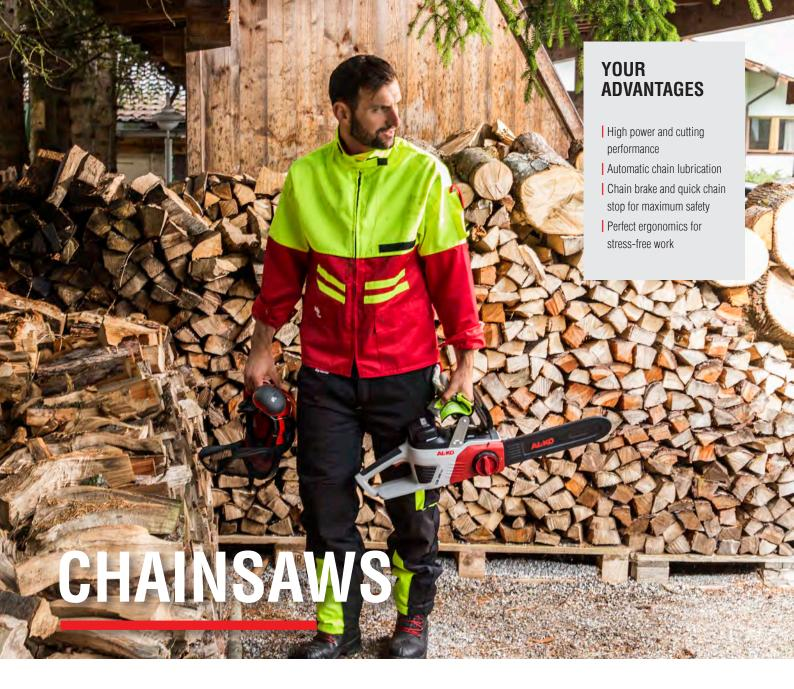
	GW 50
Working width	50 cm
Weight filled with water	62 kg
Weight filled with sand	108 kg
Empty weight	13 kg
Art. no. / EAN no.	119 104 / 400 371 834 7654



SOWING SEEDS OF SUCCESS

To flatten the ground before sowing and pressing in the seeds after sowing, so the grass seed remains where it belongs.







DOUBLE SAFETY

With the chain brake and hand protection bar with quick chain stop, the highest safety is ensured in any situation, for pleasant and accident-free working.



PERFECT HANDLING

Due to their balanced weight, AL-KO chainsaws not only fit perfectly in your hand.



EASY TO USE AND MAINTAIN

Automatic chain lubrication and the viewing pane on the oil tank make it easier to maintain the electric and battery chainsaws.

ELECTRIC CHAINSAWS

EKS 2000-35 electric chainsaw

- | Minimal weight, ensuring less strenuous operation
- Overload protection in the event of overheating
- Powerful and high-performance
- Easy maintenance
- Ability to quickly check the oil level thanks to the viewing pane on the oil tank



EKS 2400-40 electric chainsaw

- Sleek shape and good results
- With 40 cm long bar
- | Quick tensioning and setup
- Powerful and high-performance
- Easy maintenance



EKI 2200-40 electric chainsaw

- With motor fitted lengthways
- 40 cm long bar
- Quick tensioning and setup
- Powerful and high-performance
- Easy maintenance



BIO CHAIN OIL (1 L)

Art. no.113 480 / EAN no. 400 371 805 6662

CHAIN OIL (1 L)

mineral

Art. no. 112 918 /

EAN no. 400 371 804 4843

BIO CHAIN OIL (5 L)

Art. no.113 530 / EAN no. 400 371 804 7317



III ENERGY **FLEX**

CS 4030 battery chainsaw

- Can be combined with BBA 40 battery belt
- Quick tensioning and setup
- Powerful and high-performance thanks to the brushless motor and the tried and tested Energy Flex battery technology
- No electrical cables or harmful exhaust fumes





Batteries/charger ▶ Page 15

	ELECTRIC			BATTERY
	EKS 2000/35	EKS 2400/40	EKI 2200/40	CS 4030
Drive / power / engine	Electric, 2000 W 230 V / 50 Hz	Electric, 2,400 W 230 V / 50 Hz	Electric, 2200 W 230 V / 50 Hz	Battery, lithium-ion, 40 V max. (4.0 Ah / 5.0 Ah)
Approx. battery run time	-	-	-	4.0 Ah: 20 minutes 5.0 Ah: 30 minutes
Battery/charger included	-	-	-	-/-
Oil Tank volume	150 ml	150 ml	200 ml	180 ml
Motor layout	crossline	crossline	inline	-
Bar length	35 cm	40 cm	40 cm	30 cm
Saw chain	3/8" / OR91PX052E	3/8" / OR91PX056E	3/8" / OR91PX056E	3/8" / OR91PX045E
Chain speed	13.5 m/s	13.5 m/s	13.5 m/s	16.3 ± 0.7 m/s
Chain tension	with tool	tool-free	tool-free	tool-free
Chain lubrication	automatic	automatic	automatic	automatic
Chain brake	✓	✓	✓	✓
Approx. weight	4.8 kg	5.0 kg	5.4 kg	4.45 kg (without battery) 5.81 kg (with battery)
Art. no. / EAN no.	112 807 / 400 371 804 2436	112 808 / 400 371 804 2443	112 809 / 400 371 804 2450	113 616 / 400 371 835 3082

REPLACEMENT BAR				
Art. no.	413 710	413 633	413 633	417 755 (incl. guard)

REPLACEMENT	CHAIN				
Art. no.	440 476	440 477	440 477	417 752	



WOOD SPLITTERS

EFFORTLESSLY SPLIT FIREWOOD FOR WINTER



Extraordinarily and effortlessly convenient for keeping a firewood supply




Saves space thanks to its compact design



With our powerful motors, providing splitting force up to 6 tonnes, no log is too thick







SPLITTING FIREWOOD

Using wood splitters allows you to cut down sawn timber effortlessly into manageable blocks of wood. Once split, the wood should be stored in a dry, well ventilated place and should not be stacked too densely. Before the firewood can be burned, it should be seasoned for at least one year, depending on the type of wood, so that it will burn properly and generate a good amount of heat.





EXCEPTIONAL SAFETY

Hand protection, 2-handed operation, wood holding tool and wood supports on the sides make using our wood splitters not only incredibly safe they also make working with them an absolute pleasure.



PERFECTLY ADJUSTABLE

An upper guard, rapid return of the splitting blade and an adjustable holder provide the foundations for exceptional productivity.



TABLE INCLUDED

The wood supports on the splitting table keep the wood in the centre of the machine. The split wood is pushed onto the splitting table and from there it is easy and safe to remove. You can even allow the wood to drop into a wheelbarrow or similar container.

WOOD SPLITTERS











	NEW	NEW	NEW
	HORIZONTAL		VERTICAL
	LSH 370/4	LSH 520/5	LSV 550/6
Power	1.5 Kw / 230 V	2.2 Kw / 230 V	3.0 Kw / 230 V
Max. splitting force	4 t	5 t	6 t
Max. splitting length	130 – 370 mm	200 – 520 mm	100 – 550 mm
Approx. weight	51 kg	61 kg	98 kg
Art. no. / EAN no.	113 791 / 400 371 806 0768	113 792 / 400 371 806 0775	113 788 / 400 371 806 0744

ALL PRODUCTS, **GARDENING EQUIPMENT**

NAME	Art. no.	 Sound pres- sure level	Sound power level	Sound power level	,	Vibration value	K-value	
		measured LpA [dB(A)]		guaranteed LwA [dB(A)]	KpA [dB(A)]	ahw (m/s2)	(m/s2)	

ROBOTIC LAWNMOWERS

Robolinho® 500 E	119 950	26 / 27	-	59	60	-	=	=
Robolinho® 700 W	127 569	26 / 27	_	56	60	_	=	_
Robolinho® 1200 W	127 570	26 / 27	_	56	60	-	=	_
Robolinho® 2000 W	127 571	26 / 27	_	56	60	_	_	-

LAWNMOWERS

	VVLIIC	,						
Battery lawnmowers								
34.8 Li	113 540	59/61	77.0	87.0	90.0	3.0	3.4	1.5
3.29 Li	113 663	59/61	85.0	95.0	96.0	1.0	8.0	1.0
3.85 Li	113 278	59/61	85.0	95.0	96.0	1.0	8.0	1.0
42.9 Li	113 688	60/61	79.9	91.4	92.0	0.8	< 2.5	1.5
42.9 Li SP	113 689	60/61	80.0	90.4	91.0	0.6	< 2.5	1.5
46.9 Li SP	113 690	60/61	80.0	90.4	91.0	0.6	< 2.5	1.5
Electric lawnmowers								
34 E Comfort	112 857	62/63	80.0	88.0	90.0	2.0	8.0	1.0
40 E Comfort	112 858	62/63	84.0	92.0	94.0	2.0	8.0	1.0
Petrol lawnmowers								
Easy 4.2 P-S	119 605	65/66	86	95	96	2	6	2
Easy 4.6 SP-S	119 606	65/66	86	95	96	2	6	2
Easy 5.1 SP-S	119 607	65/66	86	95	96	2	6	2
Highline 42.7 P-A	119 811	67/74	86	95	96	2	6	2
Highline 42.7 P	119 803	68/74	86	95	96	2	6	2
Highline 42.7 SP-A	119 804	67/74	86	95	96	2	6	2
Highline 42.7 SP	119 805	68/74	86	95	96	2	6	2
Highline 46.8 P-A	119 902	68/74	86	95	96	2	6	2
Highline 46.8 SP-A	119 903	68/75	86	95	96	2	6	2
Highline 46.7 SP	119 809	69/75	86	95	96	2	6	2
Highline 46.7 SP-H	119 971	69/75	88	96	98	2	6	2
Highline 477 VS	119 768	69/75	86	95	96	2	6	2
Highline 476 SPi	119 737	69/75	86	95	96	2	6	2
Highline 51.8 SP-A	119 904	70/76	86	96	98	2	6	2
Highline 51.7 SP	119 813	70/76	86	95	96	2	6	2
Highline 51.0 SP-H	119 970	70/76	88	96	98	2	6	2
Highline 527 VS	119 815	70/76	88	96	98	2	6	2
Highline 520 VS-H	119 972	71/77	86	96	98	2	6	2
Highline 528 VSi	119 845	71/77	88	96	98	2	6	2

NAME	Art. no.	Page	Sound pres- sure level measured LpA [dB(A)]	Sound power level measured LwA [dB(A)]	Sound power level guaranteed LwA [dB(A)]	Uncertainty factor KpA [dB(A)]	Vibration value ahw (m/s2)	K-value (m/s2)
MULCH M	OWE	RS						
468 P-A BIO Silver	119 836	81	86.0	95.0	96.0	2.0	6.0	2.0

SCARIFIERS

468 SP-A BIO Silver

Electric scarifiers								
38 E Combi Care Comfort	112 800	88/89	86.0	93.0	99.0	6.0	8.0	1.5
Battery scarifiers								
SF 4036	113 574	88/89	82.0	90.0	96.0	6.0	5.0	1.5
Petrol scarifiers								
38 P Combi Care Comfort	112 799	88/89	88.0	97.0	99.0	2.0	10.0	1.5

TRACTORS & RIDERS

R 7-63.8 A	127 486	54/55	89	96	98	2	2 / 3.4	2
R 7-65.8 HD	127 487	54/55	89	96	98	2	2 / 3.4	2
T 13-93.7 HD	127 416	36/38	90	98	100	2	2/4	2
T 15-93.7 HD-A	127 417	36/38	90	98	100	2	2/4	2
T 16-93.7 HD V2	127 443	37/38	90	98	100	2	2/4	2
T 15-103.7 HD-A	127 418	36/38	90	98	100	2	2/4	2
T 16-103.7 HD V2	127 444	37/38	90	98	100	2	2/4	2
T 16-95.6 HD V2	127 369	46/48	90	98	100	2	2/4	2
T 16-105.6 HD V2	127 370	46/48	90	98	100	2	2/4	2
T 20-105.6 HD V2	127 371	46/48	90	98	100	2	2/4	2
T 20-105.6 HDE V2	127 376	46/48	90	98	100	2	2/4	2
T 23-125.6 HD V2	127 363	47/48	94	104	105	2	2/4	2
T15-93.9 HDS-A	127 574	34/35	90	98	100	2	2/4	2
T 22-111.7 HDS-A V2	127 445	34/35	90	98	100	2	2/4	2
T 22-110.0 HDH-A V2	127 575	42-45/48	87.1	97.1	98	2	2/4	2

SCYTHE MOWERS

BM 875 III	113 617	91	87.4	97.0	99.0	2.0	16.07	6.43
5001-R III	127 469	92/93	90	102	104	2	25.99	10.4

TRIMMERS AND BRUSHCUTTERS

Electric trimmers/brushcutters										
GTE 350 Classic	112 928	95/97	85.8	94.0	96.0	2.0	3.15	2.5		
GTE 450 Comfort	112 929	95/97	85.4	94.0	96.0	2.0	3.15	2.5		
GTE 550	112 926	95/97	83.6	94.0	96.0	2.0	3.15	2.5		
Battery trimmer										
GT 2025	113 535	96/97	73.8	94.0	96.0	2.0	2.5	2.5		
GT 4030	113 608	96/97	70.6	90.6	96.0	3.0	2.5	1.5		

NAME	Art. no.	Page	Sound pres- sure level	Sound power level	Sound power level		Vibration value	K-value
			measured	measured	guaranteed			
			LpA [dB(A)]	LwA [dB(A)]	LwA [dB(A)]	KpA [dB(A)]	ahw (m/s2)	(m/s2)

MULTI-TOOL

Battery multi-tool MT 40								
GTA 4030	113 614	100/101	81.0	93.0	96.0	3.0	≤ 2.5	1.5
BCA 4030	113 615	100/101	80.0	93.0	96.0	3.0	≤ 4.4	1.5
CSA 4020	113 612	100/101	73.0	87.0	93.0	96.0	≤ 2.5	1.5

COMBI-TOOL

Petrol combi-tool								
Combi BF 5002-R I	127 470	102/103	80	92	93	2	5.5	0.7

LEAF BLOWERS/BLOWER VACUUMS

Battery leaf blowers/blower vacuums											
LB 2060	113 537	105	74.0	85.0	88.0	3.0	2.0	0.5			
LB 4060	113 610	105	79.5	95.5	96.0	3.0	2.0	1.5			
LB 4090	113 662	105	86.9	99.5	102.0	3.0	< 1.91	1.5			

HEDGE TRIMMERS

Electric hedge trimmers													
HT 440 Basic Cut	112 679	109/111	86.0	99.0	100.0	_	2.2	-					
HT 550 Safety Cut	112 680	109/111	86.0	97.0	98.0	_	2.9	-					
HT 600 D Flexible Cut	112 681	109/111	90	103	107	-	4.8	-					
HT 700 Flexible Cut	112 678	109/111	94	103	107	-	4.1	-					
Battery hedge trimmers													
HT 2050	113 634	110/111	90.0	84.5	87.0	2.5	1.5	1.5					
HT 4055	113 609	110/111	64.2	84.2	87.0	3.0	2.5	1.5					
HTA 2050	113 539	110/111	80.0	91.0	93.0	2.0	2.5	1.5					

MULTI-CUTTERS

Battery multi-cutters								
GS 7.2 Li	113 371	113	75.0	78.0	79.0	1.0	≤ 2.5	1.5

BATTERY HAND TOOLS

PS 2035	113 697	114/116	45.4	56.4	_	3.0	0.182	1.5
HS 2015	113 625	115/116	4.0	95.0	98.0	3.0	11.76	1.5
MB 2010	113 696	116/117	62.5	82.5	-	3.0	1.85	1.5
CSA 2020	113 538	117	72.0	86.0	92.0	3.0	2.5	1.5
WR 2000	113 631	115/116	-	-	-	-	-	-
WL 2020	113 626	115/116	-	-	-	-	-	-

CULTIVATORS

MH 350-4	112 644	118/119	77.0	92.0	93.0	1.0	5.5	-
MH 5007 R	113 620	118/119	76.9	89.0	93.0	1.0	7.2	3.6
MH 5065 R	113 276	119	76.9	89.0	93.0	1.0	7.2	3.6

NAME	Art. no.	Page	Sound pres- sure level	Sound power level	Sound power level	Uncertainty factor	Vibration value	K-value	
			measured	measured	guaranteed				
			LpA [dB(A)]	LwA [dB(A)]	LwA [dB(A)]	KpA [dB(A)]	ahw (m/s2)	(m/s2)	

CHAINSAWS

Electric chainsaws											
EKS 2000-35	112 807	123/124	96.0	108.0	110.0	3.0	5.05	3.0			
EKS 2400-40	112 808	123/124	95.0	108.0	110.0	3.0	5.95	3.0			
EKI 2200/40	112 809	123/124	94.0	106.0	108.0	3.0	5.06	3.0			
Battery chainsaws											
CS 4030	113 616	124	87.0	98.5	101.0	2.5	2.1 / 2.4	2.0			

WOOD SPLITTERS

LSH 370/4	113 791	128/129	89.8	91.0	96.0	3.0	-	3.0
LSH 520/5	113 792	128/129	89.8	92.7	95.7	3.0	-	3.0
LSV 550/6	113 788	128/129	89.8	94.4	97.4	3.0	_	3.0



SPARE PARTS

OUR EXPERTISE IS IN YOUR SAFETY AND COMFORT

AL-KO Gardentech stands for the highest level of quality. For example, our products stand out with their impressive durability, even when they are in frequent use. However, wear and tear or repairs may require the replacement of parts. In such cases, you should always choose AL-KO genuine spare parts and accessories. Because top quality and guaranteed safety can only be expected from components which match the technical and quality characteristics of every AL-KO product down to the finest detail.

That's why, in Germany, most of the necessary genuine spare parts and accessories can be purchased at any time. This is a service which keeps downtimes for your equipment at a minimum. Moreover, using AL-KO genuine spare parts and accessories is the only way to ensure that all mutually optimised appliance components are at full functionality and to guarantee the high quality and reliability of the AL-KO product. Indeed, the product warranty is only effective, and in case of repair will only remain valid, provided AL-KO genuine spare parts and accessories are used.

Our AL-KO genuine spare parts have other benefits as well. Each improvement made to the series-produced products is conferred to the associated genuine spare parts. Whether it's a simple screw or a sophisticated control board, all genuine AL-KO and solo by AL-KO parts are designed based on a wealth of expertise acquired through many decades of manufacturing prowess.

Our authorised service partners can also benefit from using AL-KO genuine spare parts and accessories. Components that always fit perfectly ensure short repair times and enable cost-effective repair jobs.

Safe, high-quality and always the right fit — using AL-KO genuine spare parts and accessories is always the perfect choice for repairs or maintenance, giving you a solid foundation for long-term and reliable use of our products.













